



CO₂ Incubators

Cradle for Beautiful Cells





Table of Contents

About Esco	03
Esco Products Overview	05
Esco CO ₂ Incubators	
• CelCulture®	06
CelCulture® with UV Lamp	14
CelCulture® with Copper Interior Chamber	15
CelCulture® with Stainless Steel Exterior	16
CelCulture® for <i>In Vitro</i> Fertilization	17
CelCulture® with Integrated Cooling System	20
• CelCulture with High Temperature CO ₂ Sensor	22
CelCulture® with High Heat Sterilization	24
Options and Accessories	28
CelCradle™ Bioreactor	33





Welcome to Esco Lifesciences

Esco Lifesciences' vision is to provide enabling technologies for scientific discoveries to make human lives healthier and safer.

Esco Lifesciences is committed to delivering innovative solutions for the clinical, life sciences, research, industrial, laboratory, pharmaceutical, and IVF communities. With the most extensive product line in the industry, Esco has passed a number of international standards and certifications. Esco Lifesciences represents innovation and forward-thinking designs, that are of the highest standard quality since 1978.

Availability and Accessibility. Esco Lifesciences has headquarters in Singapore, Indonesia, and Philippines, with manufacturing facilities located in Asia and Europe. Research and Development (R&D) is conducted worldwide spanning the US, Europe and Asia. Sales, services, and marketing subsidiaries are located in 42 major markets including US, UK, Japan, China and India. Esco regional distribution centers are located in Singapore, Malaysia, Thailand, Vietnam, Myanmar, Indonesia, Philippines, Bangladesh, Hong Kong, Taiwan, South Korea, China, Japan, India, UAE, Central and South Africa, Denmark, Germany, Italy, Lithuania, Russia, United Kingdom, and USA. Because of our worldwide presence, you can be sure that Esco is within your reach.

High Quality, Reliable, and Dependable. Esco Lifesciences products are of high quality, reliable, and dependable. Crossfunctional teams from Esco Production, R&D, Quality Assurance, and Senior Management, are regularly assembled to review and implement areas for improvement.

Esco Lifesciences Cares for Your Safety. Esco Lifesciences focuses on providing safety not just for your samples, but also for you and the environment.

Esco Lifesciences Cares for Your Comfort. Building ergonomic designs and reducing noise levels of the units ensure comfort for our users.

Esco Lifesciences Cares for the Environment. Esco Lifesciences incorporates the latest proven technologically advanced components available. One in every four of Esco's employees is involved in Research and Development and are evaluating new components or designs for better efficiency. Whenever a new technology is available, Esco Lifesciences redesigns technology into our new products that will use lesser energy.

Customer Service and Support. Our service does not stop once purchase has been done. Esco Lifesciences gives on-time customer service such as service training, preventive maintenance, and re-certification, to respond to your equipment needs. Esco Lifesciences also offers free end-user seminars and provides educational materials and informative videos.

As Esco Lifesciences takes the opportunity to respond to the world's needs, we aim not only to contribute to the advancement of scientific discoveries but also in making the world a safer, healthier, and better place to live in.





An integral part of our business planning effort is based on managing a robust research and development program in Singapore, China, Europe, and USA, balanced against an investment in service support, training and customer education. Compared to industry averages, Esco invests a significant percentage of annual revenues in research and development.

As a result of our investment, and with continuous feedback and idea evaluation among our research, global sales, marketing, purchasing and manufacturing teams; Esco products reflect the best contemporary designs in performance, ergonomics and customer satisfaction.

- Engineers located in technology centers in Singapore, China, Europe and the USA
- Growing patent portfolio
- Core competencies:
 - Embedded system, sensor and software development and integration
 - Containment engineering for biohazards, chemical vapors and hazardous powders
 - Decontamination cycle development

- Computational fluid dynamics
- Temperature, humidity, gas and environmental control
- Imaging systems
- Wireless and remote monitoring
- cGMP laboratory design

Production and Quality

Our manufacturing advantage stems from extensive degree of vertical integration; enabled by our world-leading high throughput. All processes, with a few exceptions, are performed in-house. This allows us to achieve a truly world class reliability and quality.

- Incoming materials inspection and warehousing
- CNC-controlled sheet metal fabrication
- Full range of welding including MIG, TIG, Spot, Orbital, and Robotic welding
- Environment-friendly powder coating lines
- Electromechanical final product assembly

- Electrical / electronics sub-assembly
- Multi-step electrical and physical performance testing
- Independent quality control at each step in the production cycle
- Microbiology, chemistry, containment test labs
- Instruments calibration laboratory

Esco's focus on quality and timeliness is relentless. Continuous improvement is a mantra. Cross-functional teams from Esco Production, R&D, Quality Assurance, Senior Management, are regularly assembled to review and implement areas for improvement.

Esco manufacturing site is audited by certification bodies like ISO 9001, ISO 140001, ISO 13485, NSF International, UL International, and TUV Nord Germany. Our machines safety, workplace safety, and environmental safety are also audited by different government institutions.

All of the third party certifications and audits help our customers to ensure Esco manufacturing site's consistency of producing high quality products and continual improvements.



Products and Applications

Sample Preparation

- Class I Biological Safety Cabinets
- Class II Biological Safety Cabinets
- Class II Type A2 Biological Safety Cabinets
- Class II Type B1 Biological Safety Cabinets
- Class II Type B2 Biological Safety Cabinets
- Class III Biological Safety Cabinets
- Horizontal Laminar Flow Cabinets
- Vertical Laminar Flow Cabinets
- Laboratory Animal Research Workstations
- Laboratory Centrifuges

Sample Cultivation

- CO₂ Incubators, Direct Heat Air-Jacketed
- CO2 Incubators with Cooling System
- CO₂ Incubators with High Heat Sterilization
- Laboratory Shakers

Amplification and Detection

Life Sciences Laboratory Equipment

- Conventional Thermal Cyclers
- Microplate Shakers
- PCR Cabinets

Sample Storage & Sample Protection Solutions

- Laboratory Refrigerators and Freezers
- Ultra-low Temperature Freezers
- Remote Monitoring, Datalogging, and Programming Software
- Wireless Monitoring System

Chemical Research

- Ducted Fume Hoods
- Ductless Fume Hoods
- Filtered Storage Cabinets
- Powder Weighing Balance Enclosure
- Exhaust Blowers
- Fume Hood Airflow Monitor

General Equipment

Laboratory Thermostatic Products

- Forced Convection Laboratory Oven
- Forced Convection Laboratory Incubator
- Natural Convection Laboratory Incubator
- Refrigerated Laboratory Incubator

Medical / IVF Equipment

Innovative Time-Lapse Imaging

MIRI® TL6 and MIRI® TL12

Embryo Culture

- MIRI® Multiroom Incubator
 MIRI® Humidity Multiroom Incubator
- Mini MIRI® Dry and Humidity Incubator
- CelCulture® CO₂ Incubator
- MIRI® II-12 Multiroom Incubator

Sample Handling

- Esco Multi-Zone ART Workstation
- MIRI® AVT
- Versati™ Tabletop Centrifuge
- Airstream® Laminar Flow Bench

Accurate Quality Control

MIRI® GA Gas and Temperature Validation Unit

Unique Consumables

CultureCoin[®]

Traceability Tool

MIRI® Evidence

Healthcare

Esco Pharma Products

Airflow Containment

- BioBooth®
- Ceiling Laminar Airflow (CLAF)
- Cytoculture® Cytotoxic Safety Cabinet (CYT)
- Pharmacon™ Downflow Booth
- Esco Garment Storage Cabinet
- Esco Glassware Hoods
- Laminar Flow Horizontal/Vertical Trolley (LFH/VT)
- Laminar Flow Straddle Units
- Evidence Drying Cabinet

Isolation Containment

- Advanced Processing Platform Isolator (APPI)
- Aseptic Containment Isolator (ACTI)
- Blood Cell Labelling Isolator
- Streamline® Closed Restricted Access Barrier System (SLC-RABS)
- Containment Barrier Isolator (CBI)
- CBI-Unidirectional (CBI-U)
- CBI-Turbulent (CBI-T)
- CBI-Class III Biosafety Cabinet (CBI-III)
- CBI-Hybrid (CBI-H)
- Isoclean® Healthcare Platform Isolator (HPI)
- HPI-G3-Without Filter Below Work Zone
- HPI-G3-With Filter Below Work Zone
- HPI-Inflatable Seal (HPI-IS)
- HPI Inflatable Seal BioVapTM (HPI-IS-BVP)
- General Processing Platform Isolator (GPPI)
- GPPI-Inflatable Seal (GPPI-IS)
- GPPI-Static Seal (GPPI-SS)
- Streamline® Compounding Isolator (SCI)
- Streamline® Containment Isolator Class III (SCI-III)
- Technetium Dispensing Isolator
- Turbulent Flow Aseptic Isolator™ (TFAI™)
- Weighing and Dispensing Containment Isolator (WDCI)

Cross Contamination Facility Integrated Barrier

- BioPass™ Pass Through
- · Cleanroom Air Showers
- Dynamic Pass Boxes/ Dynamic Floor Laminar Hatches
- Infinity® Air Shower Pass Box
- Esco Sputum Booth
- Infinity® Pass Boxes
 Infinity® Cleanroom Transfer Hatch
- Soft Capsule® Soft Wall Cleanroom

Ventilation Containment • Ventilated Balance Enclosure

Esco VacciXcell Products

Tide Motion Bioreactors

- CelXrocker™ (CXR)
- MiniTide®
- CelCradle™ (CC)
- CelCradle X® (CCX)
- TideXcell® (TXL)

Stirred Tank Bioreactors

- BioXcell®
- StirCradle™
- StirCradle™ PRO
- VXL™ Hybrid

Harvesting System

- CelShaker™
- CelCradle X® Semi-automated Harvester System(CCX-SAH)
- TideXcell® Harvester System (TXLHS)

Cell Culture Monitoring, Media and Consumables

- Super Plus™
- Plus™ Vero
- PlusTM MDCK • Plus™ MDCK II
- BioNOC™ II macrocarriers
- GlucCell™ Glucose Monitoring System
- CVD Kit

Filling Line Equipment

- Traditional Filling Line
- cRABS (Closed Restricted Access Barrier
- oRABS (Open Restricted Access Barrier System)

Integrated Solutions

- Cell Processing Isolator (CPI)
- Cell Processing Center

Esco TaPestle Rx Products and Services Pharmacy Automation and Compounding Supply

- Compounding Pharmacy Isolators (SCI, HPI, CBI, GPPI)
- Safety Cabinets and Enclosures (CYT, Class II BSC, VBE,
- Filling Line Isolators/RABS

Radiopharmacy Equipment

- Blood Cell Labeling Isolator
- Cytoculture® Lead-Shielded Class II Biosafety Cabinet

• GMP-compliant Radioisotope Dispensing Isolator

Frontier® Radioisotope™ Fume Hood

· Technetium Dispensing Isolator

· Radiopharmacy Hood (Lead Shielded Biological Safety Cabinet)



CO₂ Incubators

INTRODUCTION

CO₂ incubators are widely used in scientific research to grow and maintain cell cultures. Typical fields of application include tissue engineering, *in vitro* fertilization, neuroscience, cancer research, and other mammalian cell research applications.

Sleek, reliable, and intuitive, Esco CelCulture® CO₂ incubators provide complete sample protection that brings your scientific dreams one step closer to reality.

KEY FEATURES

CelCulture® CO₂ INCUBATORS

Cradle for Beautiful Cells



 ${\sf CelCulture^@\,CO_2} \ {\sf Incubators}$ available in 3 sizes (50 L, 170 L, and 240 L).

ULPA FILTER*

- 99.999% efficient, superior to conventional HEPA filters
- Filters air continuously
- Chamber returns to ISO Class 5 air cleanliness in 11 minutes upon door closing to prevent contamination



SHELVING

- Perforated shelving to improve uniformity
- Anti-tip
- Stainless steel
- Built-in grip
- Dismantles without tools for easy cleaning

DIRECT HEAT & AIR JACKET

- Fast and uniform heating
- Rapid temperature recovery
- Air jacket improves chamber stability



DUCT WORK -

- Directs air flow for rapid recovery and excellent uniformity
- Easily removed for cleaning



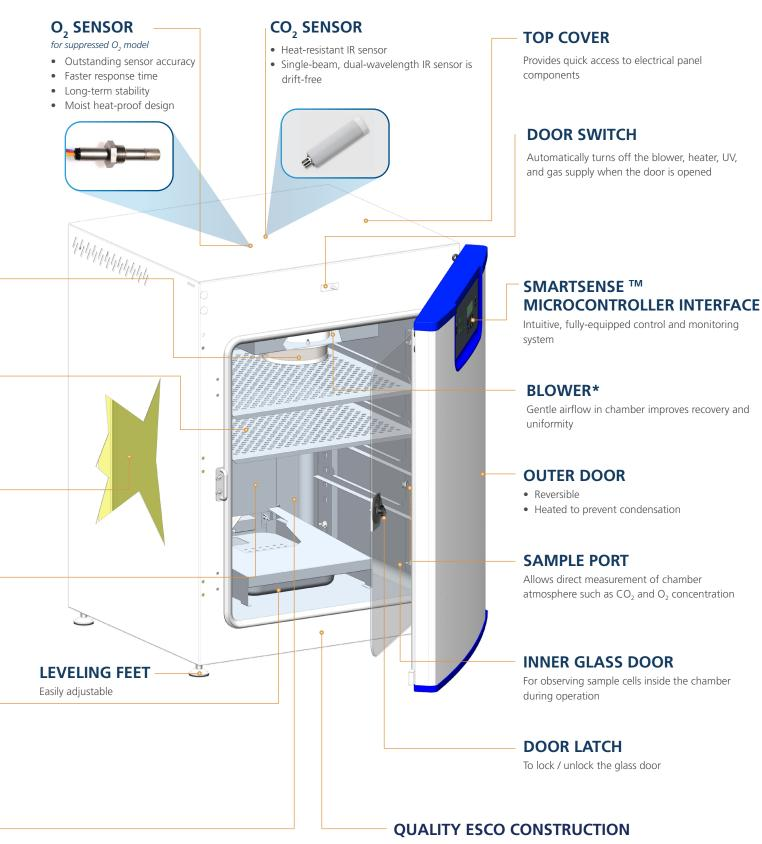
COVERED WATER PAN

- Precisely heated by base heater to provide high humidity
- Gentle airflow over water surface accelerates humidity recovery
- Equipped with perforated cover to provide optimum humidification without condensation



ROUNDED CORNERS

- Seamless design
- Facilitates easier cleaning

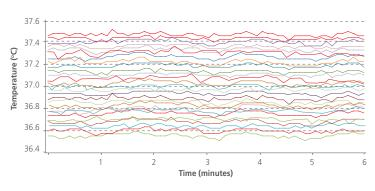


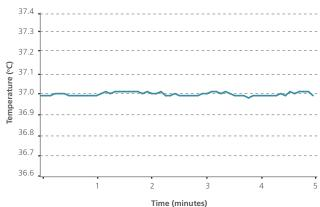
*Not available in 50 L Model (including top, back, and bottom plenum)

- Electrogalvanized steel with white oven-baked epoxy-polyester antimicrobial powder-coated finish.
- External surfaces are powder coated with Esco **ISOCIDE** to eliminate 99.9% of surface bacteria within 24 hours of exposure.
- Ensures a healthier, safer and cleaner lab environment.

VIVOCELLTM PRECISE PARAMETER CONTROL

BEST UNIFORMITY AND CONTROL AMONG THE COMPETITION

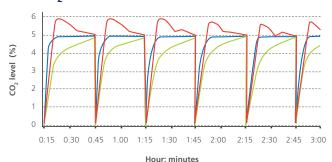




Different lines represent different sensor positions inside the chamber. Esco CelCulture® has uniformity variance of less than ± 0.5°C which means all the samples are evenly heated.*

Minimal fluctuation (± 0.2°C) ensures temperature stability.*

FAST CO₂, TEMPERATURE, AND HUMIDITY RECOVERY WITHOUT OVERSHOOT



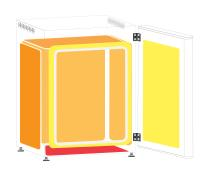


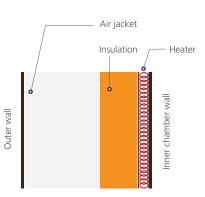
Company A's model: overshoot. ☐ Company B's model: slow recovery. ☐ Esco CelCulture®: fast recovery, no overshoot. Precisely-tuned sensor and software result in fast recovery of CO₂ without overshoot. This ensures uniform CO₂ levels even with frequent incubator door openings. Recovery of both temperature and humidity is twice as fast as conventional incubators.

Fast recovery times for ${\rm \%CO_2}$ and ${\rm \%O_2}$ are achieved upon 30s door opening.*

Recovery of both temperature and humidity is twice as fast as conventional incubators.

DIRECT HEAT AND AIR JACKET



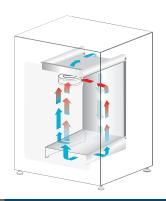


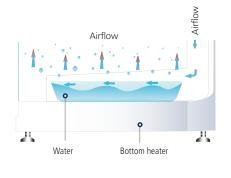
- Direct heating enables rapid temperature recovery while air jacket provides isolation against ambient temperature fluctuations.
- Precise heating in the chamber is achieved by using 8 heaters located in 3 zones. The 3 zones are intelligently controlled by the microcontroller for best temperature uniformity and minimal fluctuation.

Note: For CCL-50_-__, CCL-__-_HITEMP, and CCL-__-_HHS models, heaters are located in 4 zones (main, bottom, outer door, and back).

The main heater provides precise temperature control.
 The bottom heater warms the water pan and provides humidity.
 The outer door heater prevents condensation on glass door and facilitates temperature recovery.

VENTIFLOW™ FORCED CONVECTION

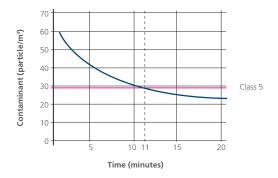




- No disturbance to cell culture.
- Blower automatically stops when door is opened to minimize mixing of chamber and room air.
- Accelerates recovery of chamber air to ISO Class
 5 air cleanliness after door closing to prevent contamination
- Improves CO₂, humidity, and temperature uniformity.
- Filtered air circulates across water pan to accelerate humidifying process.
- *Units were factory-tested under controlled environmental conditions per DIN 12880 standard and Esco method. Esco does not guarantee identical results in the field under differing conditions. Original report available upon request. Model used in the test is CCL-170T-8.

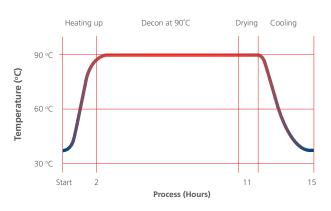
ROBUST CONTAMINATION CONTROL

STERISAFE™ ULPA FILTRATION SYSTEM



- Chamber air is continuously filtered by ULPA filters to keep the ISO Class 5 air cleanliness. This ensures that all contaminants from both room air and chamber air are filtered, thus only clean air is recirculated.
- ULPA filters operate at 99.999% efficiency, superior to conventional HEPA filters which are 99.99% efficient.
- Chamber achieves ISO Class 5 air cleanliness 11 minutes after door closing.*
- * Units were factory-tested under controlled environmental conditions per Esco method. Esco does not guarantee identical results in the field under differing conditions. Original report available upon request. Model used in the test was CCL-170B-8.

VALIDATED SWIFTCON™ OVERNIGHT DECONTAMINATION CYCLE



Microorganisms	Before Decon	After Decon
Bacillus atrophaeus	1.59 x 10 ⁶	0
Aspergillus brasiliensis	1.52 x 10 ⁴	0
Pseudomonas aeruginosa	2.38 x 10 ⁶	0
Staphylococcus epidermis	2.33 x 10 ⁶	0
Escherichia coli	1.57 x 10 ⁶	0
Staphylococcus aureus	5.72 x 10 ⁶	0
Enterobacter faecalis	2.15 x 10 ⁶	0

- The automated SwiftCon™ 90°C moist heat decontamination cycle has been proven effective in deactivating normally resistant fungi, bacterial spores, and vegetative cells by the Health Protection Agency (HPA) in UK.
- Full decontamination cycle completes within 15 hours.
- Chamber is cool and dry at the end of the cycle. No further wipe down is needed.*
- Independently proven to be as effective as high temperature decontamination.
- Lower temperature causes less damage to electronic components, therefore prolongs the life span of the incubator.

*Not applicable to CCL-50L unit since it has no decon pump to dry the chamber and condensation will normally occur in the chamber after the cycle. Further wipe down is therefore required after the cycle is done.

GAS INJECTION LINES ARE FILTERED



- All gas injection lines are filtered via 0.2 micron inlet filters to remove impurities and contaminants before being injected into the chamber.
- Inlet filters are field-replaceable and are located external to the incubator.

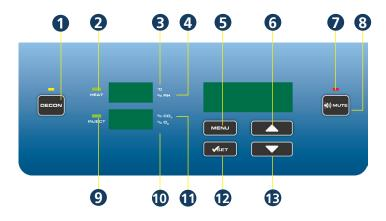
EFFICIENT ENERGY USE



• Built to run optimally in ambient+5 temperature — Meaning less aircon and energy consumption, thus saving electricity bills without compromising the cell cultures.

CONTROLLER TYPE

USER - FRIENDLY SOFTWARE INTERFACE



- 1. Start / stop decontamination cycle
- 2. HEAT LED
 Lights up when heat is applied to chamber
- °C is lit when displaying the temperature
- % RH is lit when displaying the humidity level
- 5. Enter menu / go back to previous menu
- 6. Scroll up / increase value
- 7. ALARMS LED

Will blink when errors and warnings

- 8. Mute alarms
- 9. INJECT LED
 Lights up when gas is injected
- % O₂ is lit when displaying the O₂ concentration
- 11. % CO₂ is lit when displaying the CO₃ concentration
- 12. Confirm value / enter a menu
- 13. Scroll down / decrease value

- Comprehensive, user-configurable alarms:
 - Temperature
 - CO₂
 - Humidity (if installed)
 - O₂ (if installed)
- CelAlert™ alarm system reminds user to replace parts.



In addition to CO_2 tank low alarm, $\mathrm{CelAlert}^{\mathrm{TM}}$ has CO_2 tank depletion reminder that automatically calculates how much CO_2 gas is left in the tank and alerts user to replace the tank one week before the gas is depleted. This gives the user some buffer time to place orders for new tanks.



ULPA reminder will alert user to replace ULPA filter.

 Intelligent data and event logger records all incubator parameters for on-screen recall. A 2 MB built-in flash memory guarantees long-term storage of data.



DATAL	OGGIN	G	
>SHOW	TEMP	DATA	L08
SHOW	2002	DATA	L08
DATA	LOG	PERIO	DD .

012016 012016 012016	0719	36.8*C 37.0*C 37.1*C
012016		37.3*C

- Diagnostic interface and online quick help provide comprehensive solutions to frequently encountered problems.
- New Safety Alarm System
- Temperature Fail-Safe System prevents overshooting of temperature display to $+0.4^{\circ}\text{C}$ of the set point.
- The Auto-Reset Watchdog will automatically reset the system in the unlikely event of system failure, preventing the controller from freezing.
- %CO₂ Failure Mode prevents build-up of %CO₂ over set point in cases of CO₂ sensor defect.



SYSTEMS SETPOINTS TEMP=37.0°C CO2=5.0% CHECK CO2 SYSTEM



Remote Monitoring, Datalogging, Programming Software

Esco Voyager is a PC-based software package developed for the remote monitoring, datalogging, and programming / device configuration of Esco thermostatic products.

A centralized monitoring and control system for the laboratory, Esco Voyager provides extra protection for you and your samples.

Voyager interfaces with individual Esco equipment over RS485 using the EscoBUS communications protocol. Multiple equipment maybe interfaced to a single PC.

Compatible Equipment

- CelCulture® CO, Incubator (CCL)
- CelMate® CO₂ Incubator (CLM)
- Lexicon® Ultra-low Temperature Freezer
- Isotherm® Forced Convection Oven (OFA)
- Isotherm® Forced Convection Incubator (IFA)
- Isotherm® Refrigerated Incubator (IFC)
- Isotherm® Natural Convection Incubator (INA)



TESTING & CERTIFICATION



CONTROL CONTRO





For IVF applications, Esco CelCulture® CO, incubators are certified embryo-safe.

Rigorously tested with the Mouse Embryo Assay (MEA), the CelCulture® remarkably has 100% embryo survival. The Mouse Embryo Assay (MEA) is the de facto standard test done to demonstrate that a procedure or an article of equipment is safe to use for manipulating human embryos (e.g., *in vitro* fertilization or IVF).



The Esco CelCulture $^\circ$ CO $_2$ incubator is listed by Underwriters Laboratory (UL), to meet the requirements of both the U.S. and Canada standards for electrical/mechanical integrity.

HPA Validated Decontamination Cycle

The Esco CelCulture® CO₂ Incubator's 90°C decontamination cycle has been evaluated and shown to be an effective method for deactivation of the normally resistant fungi and bacterial spores of Aspergillus brasiliensis and Bacillus atrophaeus, and the vegetative cells of Pseudomonas aeruginosa, Staphylococcus aureus, Staphylococcus epidermidis, Enterobacter faecalis and Escherichia coli.

FDA-listed, Class II, 510k exempt medical device

Esco CelCulture® CO_2 incubator is listed as a medical device on the U.S. Food and Drug Administration (USFDA) Establishment Registration & Device Listing. It is classified as a Class II medical device under 21 CFR 884.6120 for assisted reproduction accessories and is exempted for the premarket notification (510(k)) to market.



ORDERING INFORMATION

IR SENSOR MODEL WITH STAINLESS STEEL CHAMBER

MODELS	ITEM CODE	DESCRIPTION
CCL-050B-8	2170034	CelCulture® Incubator 50 L, IR Sensor, CO ₂ Control, Moist Heat Decon, 230 VAC, 50/60 Hz, (Without Decon Pump)
CCL-170B-8	2170002	CelCulture® Incubator 170 L, IR Sensor, CO ₂ Control, ULPA, Moist Heat Decon, 230 VAC, 50/60 Hz
CCL-170B-8-NF	2170068	CelCulture® Incubator 170 L, IR Sensor, CO ₂ Control, Moist Heat Decon, 230 VAC, 50/60 Hz, (No ULPA Filter)
CCL-240B-8	2170058	CelCulture® Incubator 240 L, IR Sensor, CO ₂ Control, ULPA, Moist Heat Decon, 230 VAC, 50/60 Hz
CCL-240B-8-NF	2170069	CelCulture [®] Incubator 240 L, IR Sensor, CO ₂ Control, Moist Heat Decon, 230 VAC, 50/60 Hz, (No ULPA Filter)
CCL-050B-9	2170054	CelCulture® Incubator 50 L, IR Sensor, CO ₂ Control, Moist Heat Decon, 115 VAC, 50/60 Hz (Without Decon Pump)
CCL-170B-9	2170004	CelCulture® Incubator 170 L, IR Sensor, CO ₂ Control, ULPA, Moist Heat Decon, 115 VAC, 50/60 Hz
CCL-170B-9-NF	2170075	CelCulture [®] Incubator 170 L, IR Sensor, CO ₂ Control, Moist Heat Decon, 115 VAC, 50/60 Hz, (No ULPA Filter)
CCL-240B-9	2170060	CelCulture® Incubator 240 L, IR Sensor, CO ₂ Control, ULPA, Moist Heat Decon, 115 VAC, 50/60 Hz
CCL-240B-9-NF	2170079	CelCulture® Incubator 240 L, IR Sensor, CO ₂ Control, Moist Heat Decon, 115 VAC, 50/60 Hz, (No ULPA Filter)

${\bf SUPPRESSED} \,\, {\bf O_2} \,\, {\bf MODEL} \,\, {\bf WITH} \,\, {\bf STAINLESS} \,\, {\bf STEEL} \,\, {\bf CHAMBER}$

MODELS	ITEM CODE	DESCRIPTION
CCL-050T-8	2170055	CelCulture® Incubator 50 L, IR Sensor, CO ₂ & O ₂ Control, Moist Heat Decon, 230 VAC, 50/60 Hz (Without Decon Pump)
CCL-170T-8	2170047	CelCulture® Incubator 170 L, IR Sensor, CO ₂ & O ₂ Control, ULPA, Moist Heat Decon, 230 VAC, 50/60 Hz
CCL-170T-8-NF	2170070	CelCulture® Incubator 170 L, IR Sensor, CO ₂ & O ₂ Control, Moist Heat Decon, 230 VAC, 50/60 Hz (No ULPA Filter)
CCL-240T-8	2170061	CelCulture® Incubator 240 L, IR Sensor, CO ₂ & O ₂ Control, ULPA, Moist Heat Decon, 230 VAC, 50/60 Hz
CCL-240T-8-NF	2170071	CelCulture® Incubator 240 L, IR Sensor, CO ₂ & O ₂ Control, Moist Heat Decon, 230 VAC, 50/60 Hz (No ULPA Filter)
CCL-050T-9	2170056	CelCulture [®] Incubator 50 L, IR Sensor, CO ₂ & O ₂ Control, Moist Heat Decon, 115 VAC, 50/60 Hz (Without Decon Pump)
CCL-170T-9	2170048	CelCulture® Incubator 170 L, IR Sensor, CO ₂ & O ₂ Control, ULPA, Moist Heat Decon, 115 VAC, 50/60 Hz
CCL-170T-9-NF	2170076	CelCulture® Incubator 170L, IR Sensor, CO ₂ & O ₂ Control, Moist Heat Decon, 115VAC, 50/60HZ (No ULPA Filter)
CCL-240T-9	2170062	CelCulture® Incubator 240 L, IR Sensor, CO ₂ & O ₂ Control, ULPA, Moist Heat Decon, 115 VAC, 50/60 Hz
CCL-240T-9-NF	2170080	CelCulture® Incubator 240L, IR Sensor, CO ₂ & O ₂ Control, Moist Heat Decon, 115VAC, 50/60HZ (No ULPA Filter)



IR SENSOR MODEL WITH STAINLESS STEEL CHAMBER WITH FLAT DOOR DESIGN

MODELS	ITEM CODE	DESCRIPTION
CCL-050B-8-FD	2170150	CelCulture® Incubator 50 L, IR Sensor, CO ₂ Control, Moist Heat Decon, Flat Door, 230 VAC, 50/60 Hz (Without Decon Pump)
CCL-170B-8-FD	2170117	CelCulture® Incubator 170 L,IR Sensor, CO ₂ Control, ULPA, Moist Heat Decon, Flat Door, 230 VAC, 50/60 Hz
CCL-170B-8-NF-FD	2170243	CelCulture® Incubator 170 L, IR Sensor, CO ₂ Control, Moist Heat Decon, Flat Door, 230 VAC, 50/60 Hz, (No ULPA Filter)
CCL-240B-8-FD	2170123	CelCulture® Incubator 240 L, IR Sensor, CO ₂ Control, ULPA, Moist Heat Decon, Flat Door, 230 VAC, 50/60 Hz
CCL-240B-8-NF-FD	2170244	CelCulture® Incubator 240 L, IR Sensor, CO ₂ Control, Moist Heat Decon, Flat Door, 230 VAC, 50/60 Hz, (No ULPA Filter)
CCL-050B-9-FD	2170191	CelCulture [®] Incubator 50 L, IR Sensor, CO ₂ Control, Moist Heat Decon, Flat Door, 115 VAC, 50/60 Hz (Without Decon Pump)
CCL-170B-9-FD	2170120	CelCulture® Incubator 170 L, IR Sensor, CO ₂ Control, ULPA, Moist Heat Decon, Flat Door, 115 VAC, 50/60 Hz
CCL-240B-9-FD	2170126	CelCulture® Incubator 240 L, IR Sensor, CO ₂ Control, ULPA, Moist Heat Decon, Flat Door, 115 VAC, 50/60 Hz
CCL-170B-8-UV-FD	2170119	CelCulture® Incubator 170 L, IR Sensor, CO ₂ Control, ULPA, UV Lamp, Moist Heat Decon, Flat Door, 230 VAC, 50/60Hz
CCL-170B-9-UV-FD	2170121	CelCulture® Incubator 170 L, IR Sensor, CO ₂ Control, ULPA, UV Lamp, Moist Heat Decon, Flat Door, 115 VAC, 50/60 Hz
CCL-240B-8-UV-FD	2170124	CelCulture® Incubator 240 L, IR Sensor, CO ₂ Control, ULPA, UV Lamp, Moist Heat Decon, Flat Door, 230 VAC, 50/60Hz
CCL-240B-9-UV-FD	2170360	CelCulture® Incubator 240 L, IR Sensor, CO ₂ Control, ULPA, UV Lamp, Moist Heat Decon, Flat Door, 115 VAC, 50/60 Hz

${\bf SUPPRESSED} \,\, {\bf O_2} \,\, {\bf MODEL} \,\, {\bf WITH} \,\, {\bf STAINLESS} \,\, {\bf STEEL} \,\, {\bf CHAMBER} \,\, {\bf WITH} \,\, {\bf FLAT} \,\, {\bf DOOR} \,\, {\bf DESIGN}$

MODELS	ITEM CODE	DESCRIPTION
CCL-050T-8-FD	2170149	CelCulture® Incubator 50 L, IR Sensor, CO ₂ & O ₂ Control, Moist Heat Decon, Flat Door, 230 VAC, 50/60 Hz (Without Decon Pump)
CCL-170T-8-FD	2170118	CelCulture® Incubator 170 L, IR Sensor, CO ₂ & O ₂ Control, ULPA, Moist Heat Decon, Flat Door, 230 VAC, 50/60 Hz
CCL-170T-8-NF-FD	2170247	CelCulture® Incubator 170 L, IR Sensor, CO ₂ & O ₂ Control, Moist Heat Decon, Flat Door, 230 VAC, 50/60 Hz (No ULPA Filter)
CCL-240T-8-FD	2170125	CelCulture® Incubator 240 L, IR Sensor, CO ₂ & O ₂ Control, ULPA, Moist Heat Decon, Flat Door, 230 VAC, 50/60 Hz
CCL-240T-8-NF-FD	2170249	CelCulture® Incubator 240 L, IR Sensor, CO ₂ & O ₂ Control, Moist Heat Decon, Flat Door, 230 VAC, 50/60 Hz (No ULPA Filter)
CCL-050T-9-FD	2170245	CelCulture® Incubator 50 L, IR Sensor, CO ₂ & O ₂ Control, Moist Heat Decon, Flat Door, 115 VAC, 50/60 Hz (Without Decon Pump)
CCL-170T-9-FD	2170148	CelCulture® Incubator 170 L, IR Sensor, CO ₂ & O ₂ Control, ULPA, Moist Heat Decon, Flat Door, 115 VAC, 50/60 Hz
CCL-240T-9-FD	2170127	CelCulture® Incubator 240 L, IR Sensor, CO ₂ & O ₂ Control, ULPA, Moist Heat Decon, Flat Door, 115 VAC, 50/60 Hz
CCL-170T-8-UV-FD	2170246	CelCulture® Incubator 170L, IR Sensor, CO ₂ & O ₂ Control, ULPA, UV Lamp, Moist Heat Decon, Flat Door, 230 VAC, 50/60 Hz
CCL-240T-8-UV-FD	2170248	Celculture® Incubator 240L, IR sensor, CO ₂ & O ₂ control, ULPA, UV Lamp, Moist Heat Decon, Flat Door, 230 VAC, 50/60 Hz



CO₂ Incubator with UV Lamp

Ozone-free UV lamp decontaminates the water in the humidity pan and the circulating air that flows across the water surface. The UV lamp is isolated from the inner chamber by the plenum cover, ensuring the safety of cell cultures from the UV decontamination.

		WITH STAINLESS STEEL CHAMBER
MODELS	ITEM CODE	DESCRIPTION
CCL-170B-8-UV	2170031	CelCulture® Incubator 170 L, IR Sensor, CO ₂ Control, 90°C Moist Heat Decon, UV Lamp, 220 - 240 VAC, 50/60 Hz
CCL-170B-9-UV	2170052	CelCulture® Incubator 170 L, IR Sensor, CO ₂ Control, 90°C Moist Heat Decon, UV Lamp, 110 - 130 VAC, 50/60 Hz
CCL-170T-8-UV	2170043	CelCulture® Incubator 170 L, IR Sensor, CO ₂ ,O ₂ Control, 90°C Moist Heat Decon, UV Lamp, 220 - 240 VAC, 50/60 Hz
CCL-170T-9-UV	2170044	CelCulture® Incubator 170 L, IR Sensor, CO ₂ ,O ₂ Control, 90°C Moist Heat Decon, UV Lamp, 110 - 130 VAC, 50/60 Hz
CCL-240B-8-UV	2170094	CelCulture® Incubator 240 L, IR Sensor, CO ₂ Control, 90°C Moist Heat Decon, UV Lamp, 220 - 240 VAC, 50/60 Hz
CCL-240B-9-UV	2170096	CelCulture® Incubator 240 L, IR Sensor, CO ₂ Control, 90°C Moist Heat Decon, UV Lamp, 110 - 130 VAC, 50/60 Hz
CCL-240T-8-UV	2170097	$CelCulture^{\$} Incubator 240 L, IR Sensor, CO_2 \& O_2 Control, 90^{\circC Moist Heat Decon, UV Lamp, 220 -240 VAC, 50/60 Hz$
CCL-240T-9-UV	2170098	$CelCulture^{\circledast} Incubator 240 L, IR Sensor, CO_2 \& O_2 Control, 90^{\circ C Moist Heat Decon, UV Lamp, 110 - 130 VAC, 50/60 \mathsf{Hz}$

		WITH COPPER CHAMBER
MODELS	ITEM CODE	DESCRIPTION
CCL-170B-8-Cu-UV	2170099	CelCulture® Incubator 170 L, IR Sensor, CO ₂ Control, 90°C Moist Heat Decon, UV Lamp, 220 - 240 VAC, 50/60 Hz
CCL-170B-9-Cu-UV	2170285	CelCulture® Incubator 170 L, IR Sensor, CO ₂ Control, 90°C Moist Heat Decon, UV Lamp, 110 - 130 VAC, 50/60 Hz
CCL-240B-8-Cu-UV	2170154	CelCulture® Incubator 240 L, IR Sensor, CO ₂ Control, 90°C Moist Heat Decon, UV Lamp, 220 - 240 VAC, 50/60 Hz
CCL-240B-9-Cu-UV	2170286	CelCulture® Incubator 240 L, IR Sensor, CO ₂ Control, 90°C Moist Heat Decon, UV Lamp, 110 - 130 VAC, 50/60 Hz
CCL-170T-8-Cu-UV	2170131	$CelCulture^{\otimes} Incubator 170 L, IR Sensor, CO_2 \& O_2 Control, 90^{\circC Moist Heat Decon, UV Lamp, 220 - 240 VAC, 50/60 Hz}$
CCL-170T-9-Cu-UV	2170287	$CelCulture^{\circledast} Incubator 170 L, IR Sensor, CO_2 \& O_2 Control, 90^{\circC Moist Heat Decon, UV Lamp, 110 -130 VAC, 50/60 Hz$
CCL-240T-8-Cu-UV	2170155	$CelCulture^{\$} Incubator 240 L, IR Sensor, CO_2 \& O_2 Control, 90^{\circC Moist Heat Decon, UV Lamp, 220 - 240 VAC, 50/60 Hz}$
CCL-240T-9-Cu-UV	2170288	CelCulture® Incubator 240 L. IR Sensor. CO. & O. Control. 90°C Moist Heat Decon. UV Lamp. 110 - 130 VAC. 50/60 Hz

		WITH PELTIER COOLING MODE
MODELS	ITEM CODE	DESCRIPTION
CCL-170B-8-P-UV	2170204	CelCulture® Incubator 170 L, IR Sensor, CO ₂ Control, 90°C Moist Heat Decon, Peltier System, UV Lamp, 220 - 240 VAC, 50/60 Hz
CCL-170B-9-P-UV	2170205	CelCulture® Incubator 170 L, IR Sensor, CO ₂ Control, 90°C Moist Heat Decon, Peltier System, UV Lamp, 110 - 130 VAC, 50/60 Hz
CCL-170T-8-P-UV	2170206	CelCulture® Incubator 170 L, IR Sensor, CO ₂ & O ₂ Control, 90°C Moist Heat Decon, Peltier System, UV Lamp, 220 - 240 VAC, 50/60 Hz
CCL-170T-9-P-UV	2170207	CelCulture® Incubator 170 L, IR Sensor, CO ₂ & O ₂ Control, 90°C Moist Heat Decon, Peltier System, UV Lamp, 110 - 130 VAC, 50/60 Hz
CCL-240B-7-P-UV	2170289	CelCulture [®] Incubator 240 L, IR Sensor, CO ₂ Control, 90°C Moist Heat Decon, Peltier System, UV Lamp, 100 VAC, 50/60 Hz
CCL-240B-8-P-UV	2170208	CelCulture® Incubator 240 L, IR Sensor, CO ₂ Control, 90°C Moist Heat Decon, Peltier System, UV Lamp, 220 - 240 VAC, 50/60 Hz
CCL-240B-9-P-UV	2170209	CelCulture® Incubator 240 L, IR Sensor, CO ₂ Control, 90°C Moist Heat Decon, Peltier System, UV Lamp, 110 - 130 VAC, 50/60 Hz
CCL-240T-7-P-UV	2170262	CelCulture® Incubator 240 L, IR Sensor, CO ₂ & O ₂ Control, 90°C Moist Heat Decon, Peltier System, UV Lamp, 100 VAC, 50/60 Hz
CCL-240T-8-P-UV	2170210	CelCulture® Incubator 240 L, IR Sensor, CO ₂ & O ₂ Control, 90°C Moist Heat Decon, Peltier System, UV Lamp, 220 - 240 VAC, 50/60 Hz
CCL-240T-9-P-UV	2170211	CelCulture® Incubator 240 L, IR Sensor, CO ₂ & O ₂ Control, 90°C Moist Heat Decon, Peltier System, UV Lamp, 110 - 130 VAC, 50/60 Hz



CO₂ Incubator with Copper Interior Chamber

Pure solid copper interior offers additional protection for your precious samples.

MAXIMUM CONTAMINATION CONTROL

Copper has been known for millennia to have antimicrobial properties. Copper can inhibit the growth of common culture microbial contaminants such as:

- Escherichia coli
- Staphylococcus aureus
- viruses

Other contamination control methods include:

- ✓ ULPA filter with 99.999% efficiency*
- ✓ 90°C Moist Heat Decontamination Cycle (HPA-Validated)
- ✓ 0.2 micron inlet filter for gas inputs
- ✓ Isocide™ antimicrobial powder coating

*Not available in 50 L model

IR SENSOR MODEL WITH 100% COPPER CHAMBER		
MODELS	ITEM CODE	DESCRIPTION
CCL-050B-8-Cu	2170081	CelCulture® Incubator 50 L, IR Sensor, CO ₂ Control, Moist Heat Decon, 230 VAC, 50/60 Hz (Without Decon Pump)
CCL-170B-8-Cu	2170083	CelCulture [®] Incubator 170 L, IR Sensor, CO ₂ Control, ULPA, Moist Heat Decon, 230 VAC, 50/60 Hz
CCL-170B-8-Cu-NF	2170351	CelCulture® Incubator 170 L, IR Sensor, CO ₂ Control, Moist Heat Decon, 230 VAC, 50/60 Hz, (No ULPA Filter)
CCL-240B-8-Cu	2170085	CelCulture [®] Incubator 240 L, IR Sensor, CO ₂ Control, ULPA, Moist Heat Decon, 230 VAC, 50/60 Hz
CCL-240B-8-Cu-NF	2170353	CelCulture® Incubator 240 L, IR Sensor, CO ₂ Control, Moist Heat Decon, 230 VAC, 50/60 Hz, (No ULPA Filter)
CCL-050B-9-Cu	2170082	CelCulture® Incubator 50 L, IR Sensor, CO ₂ Control, Moist Heat Decon, 115 VAC, 50/60 Hz (Without Decon Pump)
CCL-170B-9-Cu	2170084	CelCulture [®] Incubator 170 L, IR Sensor, CO ₂ Control, ULPA, Moist Heat Decon, 115 VAC, 50/60 Hz
CCL-170B-9-Cu-NF	2170355	CelCulture® Incubator 170 L, IR Sensor, CO ₂ Control, Moist Heat Decon, 115 VAC, 50/60 Hz, (No ULPA Filter)
CCL-240B-9-Cu	2170086	CelCulture [®] Incubator 240 L, IR Sensor, CO ₂ Control, ULPA, Moist Heat Decon, 115 VAC, 50/60 Hz
CCL-240B-9-Cu-NF	2170357	CelCulture® Incubator 240 L, IR Sensor, CO ₂ Control, Moist Heat Decon, 115 VAC, 50/60 Hz, (No ULPA Filter)

SUPPRESSED O ₂ MODEL WITH COPPER CHAMBER			
MODELS	ITEM CODE	DESCRIPTION	
CCL-050T-8-Cu	2170087	$ \text{CelCulture}^{\text{@}} \text{ Incubator 50 L, IR Sensor, CO}_{2} \& O_{2} \text{ Control, Moist Heat Decon, 230 VAC, 50/60 Hz (Without Decon Pump)} $	
CCL-170T-8-Cu	2170089	CelCulture® Incubator 170 L, IR Sensor, CO ₂ & O ₂ Control, ULPA, Moist Heat Decon, 230 VAC, 50/60 Hz	
CCL-170T-8-Cu-NF	2170352	CelCulture® Incubator 170 L, IR Sensor, CO ₂ & O ₂ Control, Moist Heat Decon, 230 VAC, 50/60 Hz, (No ULPA Filter)	
CCL-240T-8-Cu	2170111	CelCulture® Incubator 240 L, IR Sensor, CO ₂ & O ₂ Control, ULPA, Moist Heat Decon, 230 VAC, 50/60 Hz	
CCL-240T-8-Cu-NF	2170354	CelCulture® Incubator 240 L, IR Sensor, CO ₂ & O ₂ Control, Moist Heat Decon, 230 VAC, 50/60 Hz, (No ULPA Filter)	
CCL-050T-9-Cu	2170088	CelCulture® Incubator 50 L, IR Sensor, CO ₂ & O ₂ Control, Moist Heat Decon, 115 VAC, 50/60 Hz (Without Decon Pump)	
CCL-170T-9-Cu	2170090	CelCulture® Incubator 170 L, IR Sensor, CO ₂ & O ₂ Control, ULPA, Moist Heat Decon, 115 VAC, 50/60 Hz	
CCL-170T-9-Cu-NF	2170356	CelCulture® Incubator 170 L, IR Sensor, CO ₂ & O ₂ Control, Moist Heat Decon, 115 VAC, 50/60 Hz, (No ULPA Filter)	
CCL-240T-9-Cu	2170092	CelCulture® Incubator 240 L, IR Sensor, CO ₂ & O ₂ Control, ULPA, Moist Heat Decon, 115 VAC, 50/60 Hz	
CCL-240T-9-Cu-NF	2170358	CelCulture® Incubator 240 L, IR Sensor, CO ₂ & O ₂ Control, Moist Heat Decon, 115 VAC, 50/60 Hz, (No ULPA Filter)	



 ${\rm CO_2}$ Incubator with Stainless Steel Exterior Cabinet

- Corrosion-resistant Surface
- Meets Pharmaceutical and Clinical Laboratory Requirements
- With new safety alarm system (temperature fail-safe system, watchdog system failure mode, and %CO₂ failure mode protection)

IR SENSOR MODEL WITH STAINLESS STEEL EXTERIOR CABINET

MODELS	ITEM CODE	DESCRIPTION	
CCL-050B-8-SS	2170128	CelCulture® Incubator 50 L, IR Sensor, CO ₂ Control, Moist Heat Decon, SS Cabinet, 230 VAC, 50/60 Hz (Without Decon Pump)	
CCL-170B-8-SS	2170065	CelCulture® Incubator 170 L, IR Sensor, CO ₂ Control, ULPA, Moist Heat Decon, SS Cabinet, 230 VAC, 50/60 Hz	
CCL-240B-8-SS	2170137	CelCulture® Incubator 240 L, IR Sensor, CO ₂ Control, ULPA, Moist Heat Decon, SS Cabinet, 230 VAC, 50/60 Hz	
CCL-050B-9-SS	2170176	CelCulture® Incubator 50 L, IR sensor, CO ₂ Control, Moist Heat Decon, SS Cabinet, 115 VAC, 50/60 Hz (Without Decon Pump)	
CCL-170B-9-SS	2170177	CelCulture [®] Incubator 170 L, IR Sensor, CO ₂ Control, ULPA, Moist Heat Decon, SS Cabinet, 115 VAC, 50/60 Hz	
CCL-240B-9-SS	2170140	CelCulture® Incubator 240 L, IR Sensor, CO ₂ Control, ULPA, Moist Heat Decon, SS Cabinet, 115 VAC, 50/60 Hz	
CCL-170B-8-UV-SS	2170182	CelCulture® Incubator 170L, IR Sensor, CO ₂ Control, ULPA, UV Lamp, Moist Heat Decon, SS Cabinet, 230 VAC, 50/60 Hz	
CCL-240B-8-UV-SS	2170183	CelCulture® Incubator 240L, IR Sensor, CO ₂ Control, ULPA, Moist Heat Decon, UV Lamp, SS Cabinet, 230 VAC, 50/60 Hz	

${\bf SUPPRESSED} \,\, {\bf O_2} \,\, {\bf MODEL} \,\, {\bf WITH} \,\, {\bf STAINLESS} \,\, {\bf STEEL} \,\, {\bf EXTERIOR} \,\, {\bf CABINET}$

MODELS	ITEM CODE	DESCRIPTION	
CCL-050T-8-SS	2170171	CelCulture [®] Incubator 50 L, IR Sensor, CO ₂ & O ₂ Control, Moist Heat Decon, SS Cabinet, 230 VAC, 50/60 Hz (Without Decon Pump)	
CCL-170T-8-SS	2170129	CelCulture® Incubator 170 L IR Sensor, CO ₂ & O ₂ Control, ULPA, Moist Heat Decon, SS Cabinet, 230 VAC, 50/60 Hz	
CCL-240T-8-SS	2170138	CelCulture® Incubator 240 L, IR Sensor, CO ₂ & O ₂ Control, ULPA, Moist Heat Decon, SS Cabinet, 230 VAC, 50/60 Hz	
CCL-050T-9-SS	2170178	CelCulture® Incubator 50 L, IR Sensor, CO ₂ & O ₂ Control, Moist Heat Decon, SS Cabinet, 115 VAC, 50/60 Hz (Without Decon F	
CCL-170T-9-SS	2170179	CelCulture® Incubator 170 L, IR Sensor, CO ₂ & O ₂ Control, ULPA, Moist Heat Decon, SS Cabinet, 115 VAC, 50/60 Hz	
CCL-240T-9-SS	2170141	CelCulture® Incubator 240 L, IR Sensor, CO ₂ & O ₂ Control, ULPA, Moist Heat Decon, SS Cabinet, 115 VAC, 50/60 Hz	
CCL-170T-8-UV-SS	2170184	CelCulture [®] Incubator 170L, IR Sensor, CO ₂ & O ₂ Control, ULPA, UV Lamp, Moist Heat Decon, SS Cabinet, 230 VAC, 50/60 Hz	
CCL-240T-8-UV-SS	2170185	CelCulture® Incubator 240L, IR Sensor, CO ₂ & O ₂ Control, ULPA, UV Lamp, Moist Heat Decon, SS Cabinet, 230 VAC, 50/60 Hz	



CO₂ Incubator for *In Vitro* Fertilization

The CO₂ Incubator has a vital role in providing an optimal environment in embryo development during IVF and other ART procedures.

Sleek, reliable, and intuitive, Esco CelCulture® CO_2 incubators for IVF are packed with outstanding features such as rapid parameter recovery, IsocideTM antimicrobial coating, standard Inner Door Kit feature that reduces contamination risk, and other accessories for specialized applications.

KEY FEATURES

- Complete contamination control methods to protect your precious samples.
- All gas inputs are filtered via 0.2 micron inlet filter and has ULPA filtration system.
- 90°C moist heat decontamination cycle, validated by HPA-UK.
- ullet With new safety alarm system (temperature fail-safe system, watchdog system failure mode, and $\%CO_2$ failure mode protection)



CCL-050_-_-IVF

IR SENSOR MODEL WITH STAINLESS STEEL CHAMBER MODEL **ITEM CODE DESCRIPTION** Celculture® Incubator, 50 L, IR sensor, CO₂ control, Moist Heat Decon, CCL-050B-8-IVF 2170257 with Sealed Inner Door Kit for 50 L (2 Glass Doors with Latches), Factory Installed, 230 VAC, 50/60 Hz CelCulture® Incubator 170 L IR Sensor, CO., Control ULPA, Moist Heat Decon, CCL-170B-8-IVF 2170272 with Sealed Inner Door Kit for 170 L (4 Glass Doors with Latches), Factory Installed, 230 VAC 50/60 Hz CelCulture® Incubator 240 L IR Sensor CO₂ Control, ULPA, Moist Heat Decon, CCL-240B-8-IVF 2170278 with Sealed Inner Door Kit for 240 L (4/6 Glass Doors with Latches), Factory Installed, 230 VAC 50/60 Hz Celculture® Incubator, 50 L, IR sensor, CO, control, Moist Heat Decon, CCL-050B-9-IVF 2170258 with Sealed Inner Door Kit for 50 L (2 Glass Doors with Latches), Factory Installed, 115 VAC, 50/60 Hz CelCulture® Incubator 170 L IR Sensor, CO₂ Control ULPA, Moist Heat Decon, CCL-170B-9-IVF 2170273 with Sealed Inner Door Kit for 170 L (4 Glass Doors with Latches), Factory Installed, 115 VAC 50/60 Hz CelCulture® Incubator 240 L, IR Sensor, CO₂ Control, ULPA, Moist Heat Decon CCL-240B-9-IVF 2170279 with Sealed Inner Door Kit for 240 L (4/6 Glass Doors with Latches), Factory Installed, 115 VAC 50/60Hz

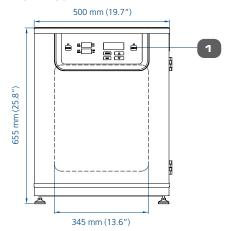
SUPPRESSED O, MODEL WITH STAINLESS STEEL CHAMBER MODEL **ITEM CODE DESCRIPTION** Celculture® Incubator, 50 L, IR sensor, CO, & O, control, Moist Heat Decon, CCL-050T-8-IVF 2170260 with Sealed Inner Door Kit for 50 L (2 Glass Doors with Latches), Factory Installed, 230 VAC, 50/60 Hz CelCulture® Incubator 170 L IR Sensor, CO, & O, Control ULPA, Moist Heat Decon, CCL-170T-8-IVF 2170275 with Sealed Inner Door Kit for 170 L (4 Glass Doors with Latches), Factory Installed, 230 AC 50/60 Hz Celculture® Incubator, 240 L, IR sensor, CO₂ & O₂ control, Moist Heat Decon, **CCL-240T-8-IVF** 2170281 with Sealed Inner Door Kit for 240 L (4/6 Glass Doors with Latches), Factory Installed, 230 VAC 50/60 Hz Celculture® Incubator, 50 L, IR sensor, CO, & O, control, Moist Heat Decon, CCL-050T-9-IVF 2170261 with Sealed Inner Door Kit for 50 L (2 Glass Doors with Latches), Factory Installed, 115 VAC, 50/60 Hz CelCulture® Incubator 170 L IR Sensor, CO, & O, Control ULPA, Moist Heat Decon, CCL-170T-9-IVF 2170276 with Sealed Inner Door Kit for 170 L (4 Glass Doors with Latches), Factory Installed, 115 VAC 50/60 Hz Celculture® Incubator, 240 L, IR sensor, CO₂ & O₂ control, Moist Heat Decon, CCL-240T-9-IVF 2170282 with Sealed Inner Door Kit for 240 L (4/6 Glass Doors with Latches), Factory Installed, 115 VAC 50/60 Hz

TECHNICAL SPECIFICATIONS

CelCulture® CO₂ Incubator, Standard, CelCulture® CO₂ Incubator with Suppressed O₂, CelCulture® CO₂ Incubator with UV Lamp, CelCulture® CO2 Incubator with Copper Interior Chamber, CelCulture® CO2 Incubator with Stainless Steel Exterior, and CelCulture® CO₂ Incubator for *In Vitro* Fertilization

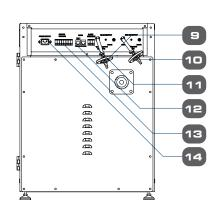
Front view

MODEL 50 L

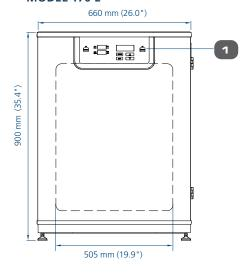


500 mm (19.7") ի մունը մի մի մի մի մի մի մի մի մի 1 2 5 388 mm (15.3") 8 375 mm (15.0")

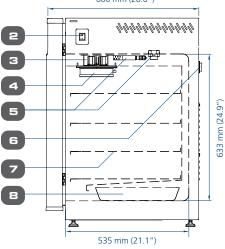
Rear view

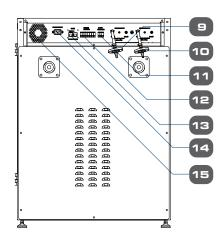


MODEL 170 L

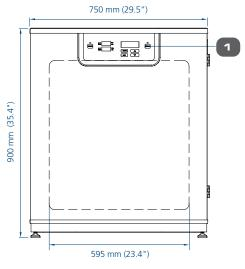


660 mm (26.0")

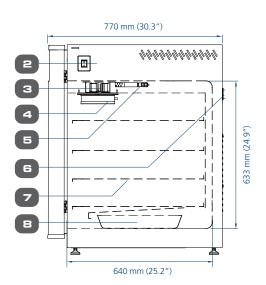




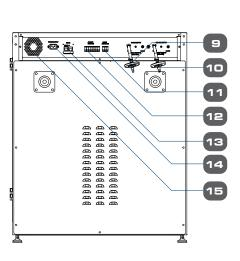
MODEL 240 L



- 1. Control panel
- 2. On / off switch
- 3. Blower fan
- 4. ULPA filter
- 5. Sensors



- 6. Access port
- 7. Adjustable shelves
- 8. Water pan with cover
- 9. N₂ gas supply
- 10. CO₂ gas supply



- 11. Alarm contact
- 12. Analog output
- 13. RS485
- 14. Power supply inlet
- 15. Cooling fan

GENERAL SPECIFICATIONS

		97 11 1 9 1 1 9			
	CelCulture® CO₂ Incubator, Standard	CCL-050B	CCL-170B	CCL-240B	
	CelCulture® CO ₂ Incubator, Tri-gas (Suppressed O ₂)	CCL-050T	CCL-170T	CCL-240T	
	CelCulture® CO₂ Incubator with UV Lamp		CCL-170UV	CCL-240UV	
MODELS	CelCulture® CO₂ Incubator	CCL-050Cu	CCL-170Cu	CCL-240Cu	
	with Copper Interior Chamber CelCulture® CO ₂ Incubator				
	with Stainless Steel Exterior	CCL-050SS	CCL-170SS	CCL-240SS	
	CelCulture® CO ₂ Incubator for <i>In Vitro</i> Fertilization	CCL-050IVF	CCL-170IVF	CCL-240IVF	
		TEMPERATURE			
Temperature Co	ntrol Method	Dire	ect heat & Air Jacket using Microcontroll	er Pl	
Ambient Tempe			18 to 32°C (64.4 to 89.6°F)		
Temperature Ra			Ambient +5 to 60		
Temperature Ur Temperature Ac			< ±0.5 < ±0.1		
	couracy, C" covery Time** (after 30 seconds door opening, 98% from				
initial value)		≤5 minutes	≤5 minutes	≤6 minutes	
		CO ₂			
CO ₂ Control Syst	tem		Microcontroller PI		
CO ₂ Range, % C			0-19.5		
CO ₂ Accuracy, %	O CO ₂ ***		±0.1		
CO ₂ Sensor	mattet /after 20 seconds dear anoning 000/ from initial	Standard Unit: ≤6 minutes	Infrared (IR) Sensor Standard Unit: ≤5 minutes	Standard Unit: ≤6 minutes	
value)	me**** (after 30 seconds door opening, 98% from initial	Suppressed O ₂ model: ≤8 minutes	Suppressed O ₂ model: ≤6 minutes	Suppressed O ₂ model: ≤10 minutes	
	O ₂ /7	-SERIES (FOR SUPPRESSED O ₂ MO	DEL)		
O ₂ Control Syste			Microcontroller PI		
O ₂ Range, % O ₂			1-18		
O ₂ Accuracy, %	O ₂ *****		± 0.1		
O ₂ Sensor		Zirconia O₂ sensor			
		HUMIDITY			
Humidification			Humidity pan		
Humidity Range	e, %RH (at 37 °C)****** 		85-90		
		PHYSICAL CONSTRUCTION		1	
Interior Volume		50 L (1.8 ft³)	170 L (6 ft ³)	240 L (8.5 ft ³)	
External Dimens	sions (W x D x H)	500 x 500 x 655 mm (19.7" x 19.7" x 25.8")	660 x 660 x 900 mm (26.0" x 26.0" x 35.4")	750 x 770 x 900 mm (29.5" x 30.3" x 35.4")	
Internal Dimens	ions (W x D x H)	345 x 375 x 388 mm	505 x 535 x 633 mm (19.9" x 21.1" x 24.9")	595 x 640 x 633 mm	
	Main Body	(13.6" x 14.8" x 15.3") Flectrogalvanized steel with Isocide	antimicrobial coating (except CCL-SS	(23.4" x 25.2" x 24.9") models with stainless steel exterior)	
	Interior Material		e 304 (except CCL-Cu models with copp		
	Number of Shelves	3 (2 for CCL-IVF models) 4 4			
Chamber Construction	Maximum Number of Shelves	4	7	7	
	Shelves Dimensions (W x D x H)	305 x 340 x 16 mm (12.0" x 13.39" x 0.63")	470 x 476 x 16 mm (18.5" x 18.75" x 0.63")	560 x 585 x 16 mm (22.0" x 23.9" x 0.63")	
	Maximum Load per Shelf	4 kg/shelf (8.8 lbs/shelf)	11 kg/shelf (24.3 lbs/shelf)	15 kg/shelf (33.1 lbs/shelf)	
Electrical	Nominal Power at 37°C	40.9 W	42.2 W	42.2 W	
Configuration 110-130 VAC,	Maximum Power Consumption	675.5 W	1184.3 W	1727.9 W	
50/60 Hz	Full Load Amps	5.3 A	9.2 A	13.4 A	
Electrical	Nominal Power at 37°C	40.9 W	42.2 W	42.2 W	
Configuration 220-240 VAC,	Maximum Power Consumption	598.8 W	1008.9 W	1270 W	
50/60 Hz	Full Load Amps	2.5 A	4.2 A	6.5 A	
Net Weight		52 kg (114.6 lbs)	101 kg (222.7 lbs)	121 kg (266.8 lbs)	
Shipping Weigh		70 kg (154.3 lbs)	120 kg (264.6 lbs)	155 kg (341.7 lbs)	
Shipping Dimensions (W x D x H)		660 x 650 x 900 mm (26.0" x 25.6" x 35.4")	850 x 720 x 1120 mm (33.5" x 28.3" x 44.1")	850 x 850 x 1120 mm (33.5" x 33.5" x 44.1")	
Shipping Volume		0.39 m³ (13.7 ft³)	0.70 m³ (24.85 ft³)	0.79 m³ (28.03 ft³)	
		CONTAMINATION CONTROL			
Contamination (Control Methods	1) Main body is electro-galvanized stee antimicrobial coating; 2) 90°C moist heat OVERNIGHT decont (HPA validated); 3) ULPA filter*********	5) 1-micron air c amination cycle 6) UV lamp (for	let filter for gas inputs; irculation filter CCL-UV models only) ber interior (for CCL-Cu models only)	



CO₂ Incubator with Integrated Cooling System

Esco CelCulture® CO₂ Incubator with Integrated Cooling System provides solution for highly specialized applications.

The integrated cooling system allows studies of samples that requires temperature at/or below ambient temperature.

KEY FEATURES

WIDER TEMPERATURE RANGE

Temperature range of 8°C below ambient to 60°C means wider range of applications.

HIGHLY EFFICIENT, ENVIRONMENT FRIENDLY PELTIER COOLING SYSTEM

This provides precise heating and cooling inside the chamber making sure that your samples are safe from temperature changes.

COMPLETE CONTAMINATION CONTROL METHODS

- 90°C validated moist heat decontamination cycle
- ULPA filter
- Isocide™ antimicrobial coating
- 0.2 micron inlet filter for gas inputs

NEW SAFETY ALARM SYSTEM

- Temperature fail-safe system
- Watchdog system failure mode
- %CO₂ failure mode protection

IR SENSOR MODEL WITH INTEGRATED COOLING SYSTEM

MODELS	ITEM CODE	DESCRIPTION	
CCL-170B-8-P	2170101	CelCulture® Incubator 170 L, IR Sensor, CO ₂ Control, Moist Heat Decon, Peltier System, 230 VAC, 50/60 Hz	
CCL-170B-9-P	2170115	CelCulture® Incubator 170 L, IR Sensor, CO ₂ Control, Moist Heat Decon, Peltier System, 115 VAC, 50/60 Hz	
CCL-240B-8-P	2170116	CelCulture® Incubator 240 L, IR Sensor, CO ₂ Control, Moist Heat Decon, Peltier System, 230 VAC, 50/60 Hz	
CCL-240B-9-P	2170266	CelCulture® Incubator 240 L, IR Sensor, CO ₂ Control, Moist Heat Decon, Peltier System, 115 VAC, 50/60 Hz	

SUPPRESSED O₂ MODEL WITH INTEGRATED COOLING SYSTEM

MODELS	ITEM CODE	DESCRIPTION	
CCL-170T-8-P	2170112	CelCulture $^{\circ}$ Incubator 170 L, IR Sensor, CO $_2$ & O $_2$ Control, Moist Heat Decon, Peltier System, 230 VAC, 50/60 Hz	
CCL-170T-9-P	2170153	CelCulture® Incubator 170 L, IR Sensor, CO ₂ & O ₂ Control, Moist Heat Decon, Peltier System, 115 VAC, 50/60 Hz	
CCL-240T-8-P	2170267	CelCulture® Incubator 240 L, IR Sensor, CO ₂ & O ₂ Control, Moist Heat Decon, Peltier System, 230 VAC, 50/60 Hz	
CCL-240T-9-P	2170268	CelCulture [®] Incubator 240 L, IR Sensor, CO ₂ & O ₂ Control, Moist Heat Decon, Peltier System, 115 VAC, 50/60 Hz	

GENERAL SPECIFICATIONS

CELCULTURE® CO₂ INCUBATOR WITH INTEGRATED COOLING SYSTEM

	MODEL	CCL-170P	CCL-240P
		TEMPERATURE	
emperature Contro	ol Method	Direct heat & Air Jacket u	ising Microcontroller PI
Ambient Temperatu	ure Range	18 to 32°C (64	.4 to 89.6°F)
emperature Range	, ℃	8°C below amb	pient to 60°C
emperature Unifor	rmity, °C*	Heating mod Cooling mod	
Temperature Accura	acy, °C*	< ±0	
Temperature Recove value)	ery Time** (after 30 seconds door opening, 98% from initial	≤5 minutes	≤6 minutes
		CO ₂	
CO ₂ Control System		Microcont	roller PI
CO ₂ Range, % CO ₂		0-19	.5
CO ₂ Accuracy, % CO) *** 2	±0.	
CO ₂ Sensor		Infrared (IR	
CO ₂ Recovery Time*	*** (after 30 seconds door opening, 98% from initial value)	Standard Unit: ≤5 minutes Suppressed O ₂ model: ≤6 minutes	Standard Unit: \leq 6 minutes Suppressed O ₂ model: \leq 10 minutes
	O ₂ /T-SERI	IES (FOR SUPPRESSED O ₂ MODEL)	
O ₂ Control System		Microcont	roller PI
O ₂ Range, % O ₂		0-11	8
O ₂ Accuracy, % O ₂ **		± 0.	1
O ₂ Sensor		Zirconia O	₂ sensor
		HUMIDITY	
Humidity Method		Humidity Pan	
Humidity Range, %	RH (at 37°C)******	85-90	
	P	HYSICAL CONSTRUCTION	
nterior Volume		170 L (6 ft³)	240 L (8.5 ft³)
External Dimensions (W x D x H)		660 x 789 x 900 mm (26.0" x 31.0" x 35.4")	750 x 904 x 900 mm (29.5" x 35.6" x 35.4")
nternal Dimensions	s (W x D x H)	505 x 535 x 633 mm (19.9" x 21.1" x 24.9")	595 x 640 x 633 mm (23.4" x 25.2" x 24.9")
	Main Body	Electrogalvanized steel with Isocide™ antimicrobial coating	
	Interior Material	Stainless steel, type 304	
	Number of Shelves	4	4
hamber onstruction	Maximum Number of Shelves	7	7
	Shelves Dimensions (W x D x H)	470 x 476 x 16 mm (18.5" x 18.75" x 0.63")	560 x 585 x 16 mm (22.0" x 23.9" x 0.63")
	Maximum Load per Shelf	11 kg/shelf (24.3 lbs/shelf)	15 kg/shelf (33.1 lbs/shelf)
lectrical	Nominal Power at 37°C	42.2 W	42.2 W
Configuration	Maximum Power Consumption	1184.3 W	1727.9 W
10-130 VAC, 50/60 Hz	Full Load Amps	9.2 A	13.4 A
lectrical	Nominal Power at 37°C	42.2 W	42.2 W
Configuration 220-240 VAC,	Maximum Power Consumption	1008.9 W	1270 W
20-240 VAC, 50/60 Hz	Full Load Amps	4.2 A	6.5 A
let Weight		113 kg (249.1 lbs)	133 kg (293.2 lbs)
hipping Weight		139 kg (306.4 lbs)	174 kg (383.6 lbs)
Shipping Dimensions (W x D x H)		850 x 900 x 1120 mm (33.5" x 35.4" x 44.1")	850 x 990 x 1120 mm (33.5" x 39.0" x 44.1")
Shipping Volume		0.70 m³ (24.85 ft³)	0.79 m³ (28.03 ft³)
		ONTAMINATION CONTROL	
Contamination Control Methods		1) Main body is electro-galvanized steel with Isocide™ an 2) 90°C moist heat OVERNIGHT decontamination cycle (H 3) ULPA filter******* 4) 0.2-micron inlet filter for gas inputs; 5) 1-micron air circulation filter	

All data recorded is specified for standard models with unloaded chambers and tested under optimum factory setting conditions of 23°C and 60% ambient humidity.

^{*}Results are achieved when tested at 37°C as set point. Results may vary if set point changes and calibration is needed.

^{**}For temperature not exceeding 37.2°C.

^{***}Results are achieved when tested at 5% CO₂ as set point. Results may vary if set point changes and calibration is needed.

^{****}For CO₂ level not exceeding 5.2%.

^{*****}Results are achieved when tested at 5% O_2 as set point. Results may vary if set point changes and calibration is needed.

^{*******} For O₂ level not lower than 4.8%.
******* Esco does not guarantee condensation-free chamber at humidity level higher than 90%.



CO₂ Incubator with High-Temperature CO₂ Sensor

Introducing CelCulture® CO₂ Incubator with High-Temperature CO₂ Sensor, offering excellent temperature uniformity throughout the chamber and reliable CO₂ measurement for optimal growth of cells and tissues. CO₂ sensor installed provides hassle-free operation as it can withstand high temperature during decontamination cycle without the need to remove it from the chamber.

KEY FEATURES

COMPLETE CONTAMINATION CONTROL METHODS

- 90 °C validated moist heat decontamination cycle
- ULPA filter
- Isocide™ anti-microbial coating
- 0.2 micron inlet filter for gas inputs

HIGH-TEMPERATURE CO₂ SENSOR

Maintenance-free CO₂ sensor is to be included during decontamination cycle.

TEMPERATURE FAIL-SAFE SYSTEM

Over-temperature protection device prevents overshooting of temperature display to + 0.4°C of the set point.

WATCHDOG SYSTEM FAILURE MODE

The auto-reset watchdog will automatically reset the system in the unlikely event of system failure, preventing the controller from freezing.

%CO₂ FAILURE MODE PROTECTION

Prevents build-up of $\%CO_2$ over set point in cases of CO_2 sensor defect.

IR SENSOR MODEL WITH STAINLESS STEEL CHAMBER				
MODEL	MODEL ITEM CODE DESCRIPTION			
CCL-170B-8-HITEMP	2170340 CelCulture® Incubator 170 L, IR Sensor, CO ₂ Control, ULPA, Moist Heat Decon, 230 VAC, 50/60 Hz			
CCL-240B-8-HITEMP	2170324 CelCulture® Incubator 240 L, IR Sensor, CO ₂ Control, ULPA, Moist Heat Decon, 230 VAC, 50/60 l			
CCL-170B-8-IVF-HITEMP	CelCulture® Incubator 170L, IR Sensor, CO ₂ Control ULPA, Moist Heat Decon, with Sealed Inner Door K for 170L (4 Glass Doors with Latches), Factory Installed, 230 VAC 50/60Hz			
CCL-240B-8-IVF-HITEMP	CCL-240B-8-IVF-HITEMP 2170330 CelCulture® Incubator 240L, IR Sensor, CO ₂ Control ULPA, Moist Heat Decon, with Sealed Inner Door Ki for 240L (4/6 Glass Doors with Latches), Factory Installed, 230 VAC 50/60Hz			

SUPPRESSED O ₂ MODEL WITH STAINLESS STEEL CHAMBER			
MODEL ITEM CODE DESCRIPTION		DESCRIPTION	
CCL-170T-8-HITEMP	2170323 CelCulture® Incubator 170 L, IR Sensor, CO ₂ & O ₂ Control, ULPA, Moist Heat Decon, 230 VAC, 50/60 H		
CCL-240T-8-HITEMP	2170325	CelCulture® Incubator 240 L, IR Sensor, CO ₂ & O ₂ Control, ULPA, Moist Heat Decon, 230 VAC, 50/60 Hz	
CCL-170T-8-IVF-HITEMP	2170329	CelCulture® Incubator 170L, IR Sensor, CO ₂ & O ₂ Control ULPA, Moist Heat Decon, with Sealed Inner Door Kit for 170L (4/6 Glass Doors with Latches), Factory Installed, 230 VAC 50/60Hz	
CCL-240T-8-IVF-HITEMP	T-8-IVF-HITEMP 2170331 CelCulture® Incubator 240L, IR Sensor, CO ₂ & O ₂ Control ULPA, Moist Heat Decon, with Sealed Inner Door for 240L (4/6 Glass Doors with Latches), Factory Installed, 230 VAC 50/60Hz		

GENERAL SPECIFICATIONS

CELCULTURE® CO2 INCUBATOR WITH HIGH-TEMPERATURE CO2 SENSOR

MODEL		CCL-170HITEMP	CCL-240HITEMP
		TEMPERATURE	
Temperature Contro	l Method	Direct Heat and Air Jacl	ket Using Microcontroller Pl
Ambient Temperatu	re Range*	18 to 32°C	(64.4 to 89.6°F)
Temperature Contro	l Range, °C*	Ambier	nt +5 to 60
Temperature Unifori	mity, °C*	Standard Unit: $<\pm$ 0.35 Suppressed O_2 model: $<\pm$ 0.4	<± 0.5
Temperature Fluctua	ation, °C*	<	± 0.2
Temperature Recove value)	ry Time** (after 30 seconds door opening, 98% from initial	≤5 minutes	≤6 minutes
		CO ₂	
CO ₂ Control System		Microc	ontroller PI
CO ₂ Control Range, '	% CO ₂	0	-19.5
CO ₂ Fluctuation, % C	CO ₂ ***	=	± 0.2
CO ₂ Sensor			l (IR) Sensor
CO ₂ Recovery Time**	*** (after 30 seconds door opening, 98% from initial value)	Standard Unit: ≤5 minutes Suppressed O ₂ model: ≤8 minutes	Standard Unit: ≤5 minutes Suppressed O ₂ model: ≤8 minutes
	O ₂ (FOR MOD	ELS WITH SUPPRESSED O₂ CONTROL)	
O ₂ Control System		Microc	ontroller PI
O ₂ Control Range, %			1-18
O ₂ Fluctuation, % O ₂		-	± 0.3
O ₂ Sensor		Zirconium die	oxide sensor type
		HUMIDITY	
Humidification Meth	nod	Humidity Pan	
Humidity Range, %RH (at 37 °C)******		8	5-90
	P	HYSICAL CONSTRUCTION	
Interior Volume		170 L (6 ft³)	240 L (8.5 ft ³)
External Dimensions	(W x D x H)	660 x 660 x 906 mm (26.0" x 26.0" x 35.6")	750 x 770 x 906 mm (29.5" x 30.3" x 35.6")
nternal Dimensions	(W x D x H)	505 x 535 x 633 mm (19.9" x 21.1" x 24.9")	595 x 640 x 633 mm (23.4" x 25.2" x 24.9")
	Main Body	Electrogalvanized steel with	Isocide™ antimicrobial coating
	Interior Material	Stainless s	teel, type 304
	Number of Shelves	4	4
Chamber Construction	Maximum Number of Shelves	7	7
	Shelves Dimensions (W x D x H)	470 x 476 x 16 mm (18.5" x 18.75" x 0.63")	560 x 585 x 16 mm (22.0" x 23.9" x 0.63")
	Maximum Load per Shelf	11 kg/shelf (24.3 lbs/shelf)	15 kg/shelf (33.1 lbs/shelf)
Electrical	Nominal Power at 37°C	42.2 W	42.2 W
Configuration 220-240 VAC,	Maximum Power Consumption	1008.9 W	1270 W
50/60 Hz	Full Load Amps	4.2 A	6.5 A
Net Weight		101 kg (222.7 lbs)	121 kg (266.8 lbs)
Shipping Weight		120 kg (264.6 lbs)	155 kg (341.7 lbs)
Shipping Dimension	s (W x D x H)	850 x 720 x 1120 mm (33.5" x 28.3" x 44.1")	850 x 850 x 1120 mm (33.5" x 33.5" x 44.1")
Shipping Volume		0.70 m³ (24.85 ft³)	0.79 m³ (28.03 ft³)
	CC	ONTAMINATION CONTROL	
Contamination Control Methods		1) Main body is electro-galvanized steel with Isocide™ 2) 90°C moist heat OVERNIGHT decontamination cycle 3) ULPA filter 4) 0.2-micron inlet filter for gas inputs; 5) 1-micron air circulation filter	

All data recorded is specified for standard models with unloaded chambers and tested under optimum factory setting conditions of 23°C and 60% ambient humidity.

^{*}Results are achieved when tested at 37°C as set point. Results may vary if set point changes and calibration is needed.

^{**}For temperature not exceeding 37.2°C.

^{***}Results are achieved when tested at 5% CO₂ as set point. Results may vary if set point changes and calibration is needed.
****For CO₂ level not exceeding 5.2%.

^{******}Results are achieved when tested at 5% O_2 as set point. Results may vary if set point changes and calibration is needed. ****** For O_2 level not lower than 4.8%.

^{******} Esco does not guarantee condensation-free chamber at humidity level higher than 90%.



CO₂ Incubator with High Heat Sterilization

Introducing Esco's CelCulture® CO₂ Incubator with 180°C High Heat Sterilization Cycle, offering efficient contamination protection and hassle-free maintenance without compromising accuracy and reliability in maintaining optimal conditions for cell growth.



KEY FEATURES

180°C HIGH HEAT STERILIZATION

Quick and hassle-free elimination of contaminants in the chamber and its interior components.

HEAT-RESISTANT SENSORS

Maintenance-free sensors are to be included during sterilization.

TEMPERATURE FAIL-SAFE SYSTEM

Over-temperature protection device prevents overshooting of temperature display to $+0.4^{\circ}\text{C}$ of the set point.

WATCHDOG SYSTEM-FAILURE MODE

The auto-reset watchdog will automatically reset the system in the unlikely event of system failure, preventing the controller from freezing.

%CO₂ FAILURE MODE PROTECTION

Prevents build-up of $\%CO_2$ over set point in cases of CO_2 sensor defect. The system will automatically stop the valve from injecting CO_2 after a certain period.

	IR SENSOR N	MODEL WITH STAINLESS STEEL CHAMBER	
MODEL	ITEM CODE	DESCRIPTION	
CCL-170B-8-HHS	2170295	CelCulture® Incubator 170 L IR Sensor, CO₂ Control, ULPA, 180°C HHS, 230 VAC 50/60 Hz	
CCL-240B-8-HHS	2170270	CelCulture® Incubator 240 L IR Sensor, CO₂ Control, ULPA, 180°C HHS, 230 VAC 50/60 Hz	
CCL-170B-9-HHS	2170303	CelCulture® Incubator 170 L IR Sensor, CO₂ Control, ULPA, 180°C HHS, 115 VAC 50/60 Hz	
CCL-240B-9-HHS	2170304	CelCulture® Incubator 240 L IR Sensor, CO₂ Control, ULPA, 180°C HHS, 115 VAC 50/60 Hz	
	SUPPRESSED O	MODEL WITH STAINLESS STEEL CHAMBER	
MODEL	ITEM CODE	DESCRIPTION	
CCL-170T-8-HHS	2170297	CelCulture® Incubator 170L IR Sensor, CO₂/O₂ Control, ULPA, 180°C HHS, 230 VAC 50/60 Hz	
CCL-240T-8-HHS	2170300	CelCulture® Incubator 240L IR Sensor, CO₂/O₂ Control, ULPA, 180°C HHS, 230 VAC 50/60 Hz	
CCL-170T-9-HHS	2170307	CelCulture® Incubator 170L IR Sensor, CO ₂ /O ₂ Control, ULPA, 180°C HHS, 115 VAC 50/60 Hz	
CCL-240T-9-HHS	2170308	CelCulture® Incubator 240L IR Sensor, CO ₂ /O ₂ Control, ULPA, 180°C HHS, 115 VAC 50/60 Hz	
IR SE	NSOR MODEL W	ITH STAINLESS STEEL CHAMBER (NO ULPA FILTER)	
MODEL	ITEM CODE	DESCRIPTION	
CCL-170B-8-NF-HHS	2170298	CelCulture® Incubator 170 L IR Sensor, CO ₂ Control, 180°C HHS, 230 VAC 50/60 Hz, No ULPA Filter	
CCL-240B-8-NF-HHS	2170299	CelCulture® Incubator 240 L IR Sensor, CO ₂ Control, 180°C HHS, 230 VAC 50/60 Hz, No ULPA Filter	
CCL-170B-9-NF-HHS	2170305	CelCulture® Incubator 170 L IR Sensor, CO₂ Control, 180°C HHS, 115 VAC 50/60 Hz, No ULPA Filter	
CCL-240B-9-NF-HHS	2170306	CelCulture® Incubator 240 L IR Sensor, CO₂ Control, 180°C HHS, 115 VAC 50/60 Hz, No ULPA Filter	
SUPPRE	SSED O ₂ MODEL	WITH STAINLESS STEEL CHAMBER (NO ULPA FILTER)	
MODEL	ITEM CODE	DESCRIPTION	
CCL-170T-8-NF-HHS	2170301	CelCulture® Incubator 170 L IR Sensor, CO ₂ /O ₂ Control, 180°C HHS, 230 VAC 50/60 Hz, No ULPA Filter	
CCL-240T-8-NF-HHS	2170302	CelCulture® Incubator 240 L IR Sensor, CO ₂ /O ₂ Control, 180°C HHS, 230 VAC 50/60 Hz, No ULPA Filter	
CCL-170T-9-NF-HHS	2170309	CelCulture® Incubator 170 L IR Sensor, CO ₂ /O ₂ Control, 180°C HHS, 115 VAC 50/60 Hz, No ULPA Filter	
CCL-240T-9-NF-HHS	2170310	CelCulture® Incubator 240 L IR Sensor, CO ₂ /O ₂ Control, 180°C HHS, 115 VAC 50/60 Hz, No ULPA Filter	

GENERAL SPECIFICATIONS

CELCULTURE® CO2 INCUBATOR WITH HIGH HEAT STERILIZATION

MODEL		CCL-170HHS	CCL-240HHS	
		TEMPERATURE		
Temperature Co	entrol Method	Direct Heat and Air Jacke	t using Microcontroller Pl	
Ambient Tempe		18 to 32°C (6		
·	ontrol Range, °C	Ambient	<u> </u>	
· ·		Standard Ui		
Temperature Ur		Suppressed O ₂	model: <± 0.4	
Temperature Flo		±0	0.2	
Temperature Re (after 30 second	ds door opening, 98% from initial value)	≤5 mi	nutes	
		CO ₂		
CO ₂ Control Sys	tem	Microcor	ntroller PI	
CO ₂ Control Ra	nge, % CO₂	0-1	9.5	
CO₂ Fluctuation	, % CO ₂ ***	± 0.2	± 0.3	
CO ₂ Sensor		Infrared (I	R) Sensor	
CO ₂ Recovery Ti		At 5.0% CO₂ by volume (Standard unit): ≤5 minutes	At 5.0% CO ₂ by volume (Standard unit): ≤5 minutes	
(after 30 second	ds door opening, 98% from initial value)	Suppressed O₂ model: ≤8 mins.	Suppressed O₂ model: ≤8 mins.	
		O_2		
O ₂ Control Syste		Microcor		
O ₂ Control Rang		1-	18	
O ₂ Fluctuation,	% O ₂ ****	± ().3	
O ₂ Sensor		Zirconia C	O ₂ Sensor	
		HUMIDITY		
Humidification	Method	Humidity pan		
Humidity Range	e, %RH (at 37°C)*****	85-90		
		PHYSICAL CONSTRUCTION		
Interior Volume		170 L (6 ft³)	240 L (8.5 ft³)	
External Dimen	sions (W x D x H)	660 x 660 x 906 mm (26.0" x 26.0" x 35.6")	750 x 770 x 906 mm (29.5" x 30.3" x 35.6")	
Internal Dimens	sions (W x D x H)	505 x 535 x 633 mm (19.9" x 21.1" x 24.9")	595 x 640 x 633 mm (23.4" x 25.2" x 24.9")	
Net Weight		101 kg (222.7 lbs.)	121 kg (266.8 lbs.)	
	Main Body	Electrogalvanized steel with Isocide™ antimicrobial coating		
	Interior Material	Stainless ste	el, type 304	
Chamber	Number of Shelves	4		
Construction	Maximum Number of Shelves	7	7	
	Shelves Dimensions (W x D x H)	470 x 476 x 16 mm (18.5" x 18.75" x 0.63")	560 x 585 x 16 mm (22.0" x 23.9" x 0.63")	
	Maximum Load per Shelf	11 kg/shelf (24.3 lbs./shelf)	15 kg/shelf (33.1 lbs./shelf)	
Electrical	Nominal Power at 37°C	42.2 W	42.2 W	
Configuration 110-130 VAC,	Maximum Power Consumption	1400 W	1770 W	
50/60 Hz	Full Load Amps	10 A	14 A	
Electrical	Nominal Power at 37°C	42.2 W	42.2 W	
Configuration 220-240 VAC.	Maximum Power Consumption	1300 W	1500 W	
50/60 Hz	Full Load Amps	5 A	7 A	
Shipping Weigh	nt	140 kg (308.6 lbs)	160 kg (352.7 lbs)	
Shipping Dimer	nsions (W x D x H)	850 x 720 x 1120 mm (33.5" x 28.3" x 44.1")	850 x 850 x 1120 mm (33.5" x 33.5" x 44.1")	
Shipping Volum	ne	0.70 m³ (24.85 ft³)	0.79 m³ (28.03 ft³)	
		CONTAMINATION CONTROL		
Contamination Control Methods		 Main body is electrogalvanized steel with Isocide™ 180°C high heat sterilization cycle; ULPA filter (optional) - filter must be removed during 0.2 µm gas inlet filter 1-micron air circulation filter 	5.	

All data recorded were observed with unloaded chambers and under optimum factory setting of 22 ±3°C with room humidity of 30-60%. *Results are achieved when tested at 37°C as set point. Results may vary if set point changes and calibration is needed. **For temperature not exceeding 37.2°C. ***Results are achieved when tested at 5% CO2 as set point. Results may vary if set point changes and calibration is needed. ****For CO2 level not exceeding 5.2%. ****Results are achieved when tested at 5% O2 as set point. Results may vary if set point changes and calibration is needed. *****Results are achieved when tested at 5% O2 as set point. Results may vary if set point changes and calibration is needed.

^{******} Esco does not guarantee condensation-free chamber at humidity level higher than 90%.

Front view

TECHNICAL SPECIFICATIONS

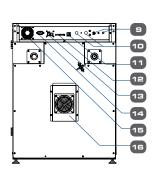
CelCulture® CO₂ Incubator with Integrated Cooling System

660 mm (26.0") 900 mm (35.4" **MODEL** 170 L 505 mm (19.9")

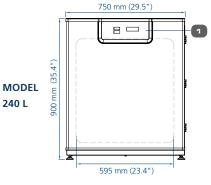
789 mm (31.0") h is in the last of the last of the last of the 3

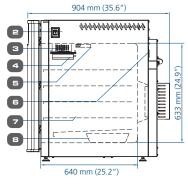
535 mm (21.1")

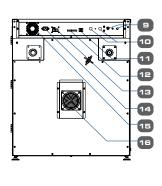
Side view



Rear view



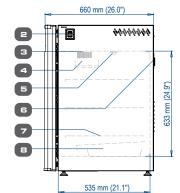




- 1. Control panel
- 2. On / off switch
- 3. Blower fan
- 4. ULPA filter
- 5. Sensors
- 6. Access port
- Adjustable shelves
- 8. Water pan with cover
- 9. CO₂ gas supply
- 10. N₂ gas supply 11. Alarm contact
- 12. Analog output
- 13. RS485
- 14. Power supply inlet
- 15. Cooling fan16. Peltier cooling module

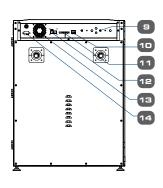
CelCulture® CO₂ Incubator with High-Temperature CO₂ Sensor

Front view 660 mm (26.0") ė:∃ **;;**; ė (35.6") MODEL) mm 906 170 L 505 mm (19.9")



Side view

Rear view



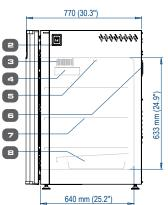
- 1. Control panel
- 2. On / off switch
- 3. Blower fan
- 4. ULPA filter
- 5. Sensors
- 6. Access port
- Adjustable shelves
- 8. Water pan with cover
- 9. CO₂ gas supply 10. Alarm contact
- 11. Analog output
- 12. RS485

- 13. Cooling fan
- 14. Power Supply Inlet

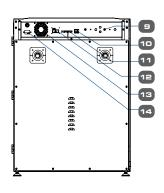
CelCulture® CO₂ Incubator with High-Temperature CO₂ Sensor

Front view 750 mm (29.5") mm (35.6") MODEL 240 L 906 595 mm (23.4")

Side view



Rear view



- 13. Cooling fan
- 14. Power Supply Inlet

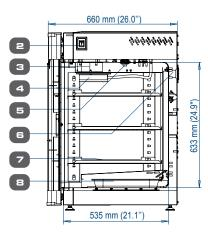
- Control panel
 On / off switch

- 3. Blower fan 4. ULPA filter
- 5. Sensors
- 6. Access port
- Adjustable shelves
- 8. Water pan with cover
- 9. CO₂ gas supply
- 10. Alarm contact
- 11. Analog output 12. RS485

CelCulture® CO₂ Incubator with High Heat Sterilization

Front view 660 mm (26.0") **MODEL** ė:= == 170 L 906 mm (35.6") 505 mm (19.9")

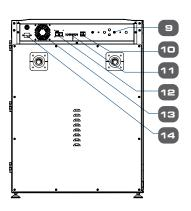
Side view



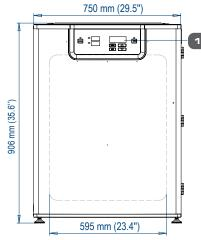
770 mm (30.3")

191919191919191919

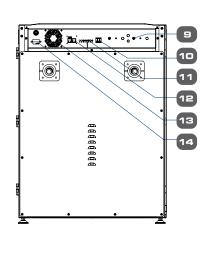
Rear view



MODEL 240 L



633 mm (24.9") 8 640 mm (25.2")



- Control panel
- 2. On / off switch
- 3. Blower fan 4. ULPA filter
- Sensors
- 6. Access port
- . Adjustable shelves
- Water pan with cover
- 9. CO₂ gas supply 10. Alarm contact
- 11. Analog output 12. RS485
- 13. Cooling fan 14. Power Supply Inlet

OPTIONS AND ACCESSORIES



COA-1001 / COA-1001-F Humidity Display

This option allows the incubator to monitor the relative humidity inside the chamber. The probe for the sensor works in freezing conditions (-70°C) and also in temperatures up to 180°C. The sensor is easy to install and has excellent accuracy. The airflow in the chamber does not affect the measurement. The sensor is maintenance-free. It does not need to be removed during 90°C moist heat decontamination cycle.



COA-1002 / COA-1002-F CO₂ Backup

This option allows two tanks of CO_2 to be connected to the incubator. It will automatically switch from the primary tank to the secondary tank when low gas pressure is detected on the primary tank.



COA-1005 / COA-1005-F Analog Output

A set of relay contacts is provided at the rear of the incubator that allows the incubator to output analog signals representing the temperature, CO_2 / O_2 content and relative humidity, depending on the options available in your incubator. This allows the chamber to be connected to an in-house data acquisition or alarm system. This option can also be field-installed.

The analog signal outputs can be set to operate in either voltage DC (0-5 Vdc) or current (4-20 mA) mode. The factory default setting is voltage. Switch on the board to toggle between the modes.



COA-2030/ COA-2030-F Sealed Inner Door Kit with 2 glass doors (50L) COA-1006/ COA-1006-F Sealed Inner Door Kit with 4 glass doors (170L) COA-2029/ COA-2029-F Sealed Inner Door Kit with 4 glass doors (240L) COA-2040/ COA-2040-F Sealed Inner Door Kit with 6 glass doors (240L)

CelCulture® CO_2 incubators can be equipped with 2, 4 or 6 glass doors, that can be opened horizontally which allows access to defined sections of the incubator without affecting much the inner atmosphere of the chamber. This minimizes recovery time and contamination risks. The sealed-inner door is also reversible as same as the outer door which can be installed to be opened either from-right-to-left or from-left-to right. The sealed-inner door is available as a factory-installed option or field installed retrofit kit.

Note: Not available for CCL-HHS models



COA-1007 / COA-1007-F N, Back-up

This option allows two tanks of N_2 to be connected to the incubator. It will automatically switch from the primary tank to the secondary tank when low gas pressure is detected on the primary tank.



COA-2018-F (50L) / COA-2001-F (170 L) / COA-2019-F (240 L) Roller Base

Roller base is available with casters for mobility of your incubators and to provide protection against floor contamination.



COA-2020-F (50L) / COA-2002-F (170 L) / COA-2021-F (240 L) Floor Stand 170 mm (7.0") With Adjustable Feet

Floor stands are available with adjustable feet, with a nominal range of 170 mm to 200 mm (7.0" to 8.0") for comfortable access to the incubator and to avoid floor contamination.



COA-2022-F (50L) / COA-2003-F (170 L) / COA-2023-F (240 L) Floor Stand 670 mm (26.4") With Casters

This support stand raises the incubator to a height of 670 mm (26.4") above the floor for comfortable access. It comes with casters for mobility of your incubators.



COA-2005-F 2-Stage Gas Regulator for CO₃/N₃

 ${\rm CO_2}$ and ${\rm N_2}$ gas input regulators reduce pressure from the tank to the incubator. It has dual pressure gauges, barbed line connection and shut-off valve. It prevents over-pressurization of the gas supply into the incubator which could cause the tubing to burst.

- CGA 320 connector (U.S. Standard)
- BP-BS341-#8-NT4 connector (British Standard)
 Note: Compatible with European DIN477, French NFE29-650 and Australia AS2473
- G5/8-RH connector (China Standard)



COA-2024-F (50L)/ COA-2007-F (170 L)/ COA-2025-F (240 L) Extra Shelf with Support Rails (Stainless Steel) for Standard Stainless Steel Chamber

COA-2026-F (50L) / COA-2027-F (170 L) / COA-2028-F (240 L) Extra Shelf with Support Rails (Copper) for Standard Copper Chamber

Each CelCulture $^{\circ}$ CO $_{2}$ incubator comes standard with 3 shelves for 50 L / 4 shelves for 170 L & 240L and it can accommodate up to a maximum of 4 shelves for 50 L / 7 shelves for 170 L & 240 L.



COA-2010-F Electronic CO_2 Analyzer, For CO_2 / Temp Measurement COA-2016-F Electronic CO_2 + O_2 Analyzer, For CO_2 / O_2 / Temp Measurement COA-2017-F Electronic CO_2 + O_2 + RH Analyzer, For CO_2 / O_2 / RH / Temp Measurement

The electronic analyzer allows the measurement of CO_2 concentration, O_2 concentration, relative humidity and temperature (temperature probe already included).



COA-2012-F 6" Chart Recorder, Temp, 115/230VAC 50/60 Hz

The chart recorder provides an easy-to-read graph of data vs time. It is a reliable, accurate, and stable instrument for on-the-spot written documentation of incubator chamber temperature. This model offers 6" chart of temperature data.



COA-2015-F Inner Door Shelving Kit (4 Sets With Total 12 Mini-Shelves For One Incubator) (170 L)

These mini-shelves are to be used with the Sealed Inner Door Kit installed. There are 4 sets with a total of 12 mini-shelves on each incubator.



5250001 Voyager Software Kit

Esco Voyager is a PC-based software package developed for the remote monitoring, datalogging and programming / device configuration of Esco controlled environment laboratory equipment. Compatible equipment includes laboratory ovens and incubators, low temperature incubators, CO₂ incubators, and ultra-low temperature freezers.



COA-2004 CCL-170 / COA-2042 CCL-240 2-UNITS FLOOR STAND

This floor stand allows two units to be stacked without being physically in contact with each other. For the lower unit, it uses roller base for mobility and for easy pull out of the lower unit without the need to remove the upper unit in case of troubleshooting. Floor stand for upper unit also has casters for easy relocation.



COA-2011-F IQ / OQ DOCUMENTATION

The execution of the IQ / OQ verifies that the incubator is installed and is operating pursuant to the validated Standard Operating Procedures (SOPs).

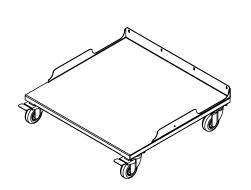


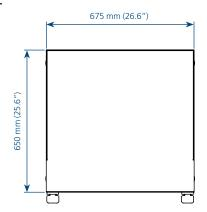
PROtect Gen 2

Esco PROtect Generation 2 monitoring automatically send data to a central server to monitor temperature and other parameters and send real-time alerts to users. It complies with ISO 17025, GMP, and GLP requirements.

FLOOR STAND TECHNICAL SPECIFICATIONS

Roller Base, 140 mm (5.5") Tall, for 170 L

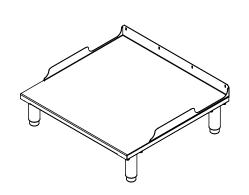


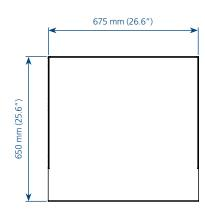


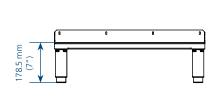


	COA-2018-F (50 L)	COA-2001-F (170 L)	COA-2019-F (240 L)
Dimensions (W x D x H)	510 x 500 x 147.8 mm	675 x 650 x 147.8 mm	765 x 740 x 147.8 mm
	20.1" x 19.7" x 5.8"	26.6" x 25.6" x 5.8"	30.1" x 29.1" x 5.8"

Floor Stand 170 mm (7.0") with Adjustable Feet, Model 170 L

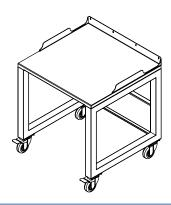


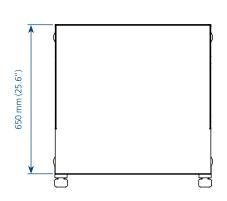


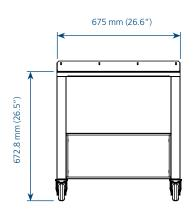


	COA-2020-F (50 L)	COA-2002-F (170 L)	COA-2021-F (240 L)
Dimensions (W x D x H)	510 x 500 x 178.5 mm	675 x 650 x 178.5 mm	765 x 740 x 178.5 mm
	20.1" x 19.7" x 7"	26.6" x 25.6" x 7"	30.1" x 29.1" x 7"

Floor Stand 670 mm (26.4") Tall with Casters, for 170 L



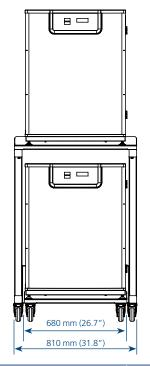


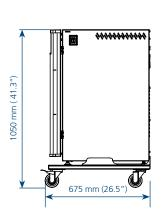


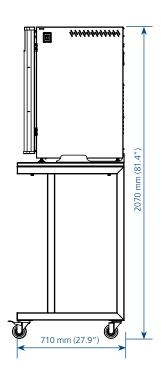
	COA-2022-F (50 L)	COA-2003-F (170 L)	COA-2023-F (240 L)
Dimensions (W x D x H)	510 x 500 x 672.8 mm	675 x 650 x 672.8 mm	765 x 740 x 672.8 mm
	20.1" x 19.7" x 26.5"	26.6" x 25.6" x 26.5"	30.1" x 29.1" x 26.5"

2-UNITS FLOOR STAND TECHNICAL SPECIFICATIONS

Model 170 L

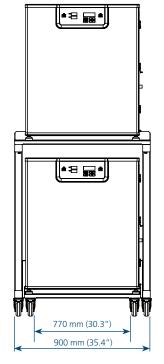


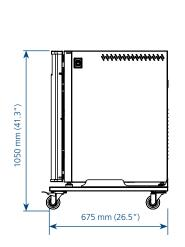


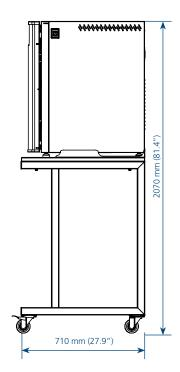


	COA-2004-F (170L) with top unit	COA-2004-F (170L) bottom unit only
Dimensions (W x D x H)	810 x 710 x 2070 mm 31.8" x 27.9" x 81.4"	680 x 675 x 1050 mm 26.7" x 26.5" x 41.3"

Model 240 L







	COA-2042-F (240L) with top unit	COA-2042-F (240L) bottom unit only	
Dimensions (W x D x H)	900 x 710 x 2070 mm 35.4" x 27.9" x 81.4"	770 x 675 x 1050 mm 30.3" x 26.5" x 41.3"	



ORDERING INFORMATION

ACCESSORIES	ITEM CODE	DESCRIPTION	
COA-1001	5170470	Humidity Display, Factory-installed	
COA-1001-F	5170471	Humidity Display, Field-installed Kit	
COA-1002	5170472	CO ₂ Backup (Tank Switcher), Factory-installed	
COA-1002-F	5170473	CO ₂ Backup (Tank Switcher), Field-installed	
COA-1004	5170474	Reversed Door Swing, Factory-installed	
COA-1005	5170475	Analog Outputs, Factory-installed	
COA-1005-F	5170476	Analog Outputs, Field-installed	
COA-2030	5170672	Sealed Inner Door Kit for 50 L (2 Glass Doors with Latches), Factory-installed	
COA-2030-F	5170673	Sealed Inner Door Kit for 50 L (2 Glass Doors with Latches), Field-installed	
COA-1006	5170477	Sealed Inner Door Kit for 170 L (4 Glass Doors with Latches), Factory-installed	
COA-1006-F	5170488	Sealed Inner Door Kit for 170 L (4 Glass Doors withLatches), Field-installed	
COA-2029	5170654	Sealed Inner Door Kit for 240 L (4 Glass Doors with Latches), Factory-installed	
COA-2029-F	5170655	Sealed Inner Door Kit for 240 L (4 Glass Doors with Latches), Field-installed	
COA-2040	5170783	Sealed Inner Door Kit for 240 L (6 Glass Doors with Latches), Factory-installed	
COA-2040-F	5170786	Sealed Inner Door Kit for 240 L (6 Glass Doors with Latches), Field-installed	
COA-1007	5170490	N ₂ Back-up (Tank Switcher), Factory-installed	
COA-1007-F	5170491	N ₂ Back-up (Tank Switcher), Field-installed	
COA-2018-F	5170419	Roller Base (50 L)	
COA-2001-F	5170478	Roller Base (170 L)	
COA-2019-F	5170420	Roller Base (240 L)	
COA-2020-F	5170421	Floor Stand 170 mm (7.0") with Adjustable Feet (50 L)	
COA-2002-F	5170479	Floor Stand 170 mm (7.0") with Adjustable Feet (170 L)	
COA-2021-F	5170422	Floor Stand 170 mm (7.0") with Adjustable Feet (240 L)	
COA-2022-F	5170423	Floor Stand 670 mm (26.4") with Casters (50 L)	
COA-2003-F	5170480	Floor Stand 670 mm (26.4") with Casters (170 L)	
COA-2023-F	5170424	Floor Stand 670 mm (26.4") with Casters (240 L)	
COA-2005-F	5170481	2-Stage Gas Regulator for CO ₂ / N ₂ Choose one of the connectors below: 1080588 - CGA 320 Connector (US standard) 1080589 - BP-BS34-#8-NT4 Connector (British standard) 1080590 - G5/8-RH Connector (China standard)	
COA-2024-F	5170425	Extra Shelf (50 L, Stainless Steel) with Support Rails	
COA-2007-F	5070201	Extra Shelf (170 L, Stainless Steel) with Support Rails	
COA-2025-F	5170426	Extra Shelf (240 L, Stainless Steel) with Support Rails	
COA-2026-F	5170427	Extra Shelf (50 L, Copper) with Support Rails	
COA-2027-F	5170428	Extra Shelf (170 L, Copper) with Support Rails	
COA-2028-F	5170495	Extra Shelf (240 L, Copper) with Support Rails	
COA-2010-F	5170329	Electronic CO ₂ Analyzer, For CO ₂ / Temp Measurement (with Temperature Probe)	
COA-2016-F	5170397	Electronic CO ₂ + O ₂ Analyzer, For CO ₂ / O ₂ / Temperature Measurement (with Temperature Probe)	
COA-2017-F	5170398	Electronic CO ₂ + O ₂ + RH Analyzer, For CO ₂ / O ₂ / RH / Temperature Measurement (with Temperature Probe)	
COA-2012-F	1081733	6" Chart Recorder, Temp, 115/230 VAC, 50/60 Hz	
COA-2015-F	5170487	Inner Door Shelving Kit for 170 L (4 sets with total 12 mini-shelves for one incubator)	
Voyager	5250001	Voyager Software Kit	
COA-2004-F	5170489	2-units Floor Stand Stacking Kit (For 170L)	
COA-2042-F	5170999	2-units Floor Stand Stacking Kit (for 240L)	
COA-2011-F	9010179 (see PROtect Gen 2	IQ / OQ Documentation	
PROtect Gen 2	brochure)	PROtect Generation 2 monitoring system	

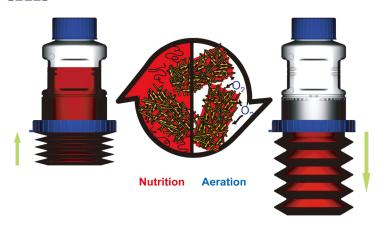
Advanced Cell Culture with Esco CO₂ Incubator and CelCradle™

CELCRADLE™: CRADLE FOR HIGH DENSITY CELLS

CelCradleTM is a cost-effective, single-use benchtop bioreactor system capable of supporting high density culture of adherent cells. It is designed based on the concept of bellow-induced intermittent flow of media and air through porous matrices, where cells reside. This provides a low shear stress, high aeration, and foam-free culture environment.

During operation, the CelCradle™ bottle is partially filled with media and inoculated with cells. The media is raised and lowered alternately to submerge and expose the matrices, creating a dynamic interface between air and media on cell surface to maximize nutrient uptake and oxygen transfer.

CelCradle[™] system is part of the tide motion bioreactor system, which features linear scalability up to 5,000 L packed bed volume!



BioNOC™ II: Heart of the Tide Motion System

BioNOCTM II are macrocarriers that allow attachment of cells for adherent cell culture. Each CelCradleTM bottle consists of 5.5g of BioNOCTM II carriers, providing 15,000 cm² of surface area for attachment and growth of cells. Apart from its high surface area, BioNOCTM II carriers feature enhanced biocompatibility, long hydrophilicity, high porosity, low lint content, and excellent mechanical strength. The characteristics of BioNOCTM II, combined with the tide motion principle, allow the CelCradleTM system to support the high density culture of adherent cells.

Features:

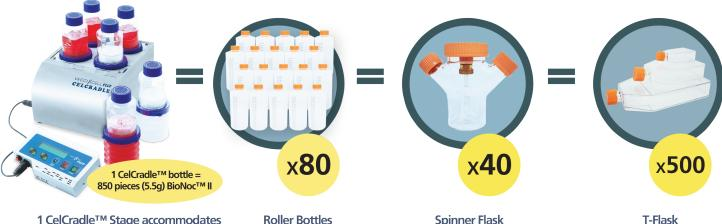
- Stainless Steel 304 L BA CelCradle™ Stage capable of operating 4 CelCradle™ bottles simultaneously and compatible with a CO₂ incubator
- Pre-sterilized and ready-to-use disposable CelCradle™ bottles
- Provides a low shear stress and foam-free culture environment that has no O₂ limitation
- A single CelCradle[™] bottle has the same productivity of up to 18-20 pieces of 850 cm² roller bottles
- Compact design allows the CelCradle[™] to be placed inside a 6 ft³
 CO, incubator

- Easy parameter optimization
- Capable of performing batch, fed-batch or perfusion culture mode
- \bullet Compatible with most media formulations including serum-free media
- Contains BioNOC™ II carriers with specially treated surface to allow growth of most anchorage-dependent cells. BioNOC™ II also allows easy harvest of whole cells, cell components or secreted proteins
- Easy-scale up by using additional bottles or by using TideCell® bioreactor system

Applications:

- Human and Animal Vaccines
- Autologous and Allogeneic Cell Therapy
- Culture of anchorage-dependent/ adherent cells
- Overcome limitations of stirred tank bioreactors using microcarriers
- Conversion from Roller Bottles to closed system, single-use cell culture
- Mammalian and insect cell research

- Monoclonal antibody production
- Protein production
- Vaccine production



Roller Bottles 850 cm² Spinner Flask 500 ml T-Flask 150 cm²

CELCRADLE™ BATCH SYSTEM



CELCRADLE™ CONTINUOUS SYSTEM



DISPOSABLE CELCRADLE™ BOTTLES

A complete product line of CelCradle™ meets your specific needs. Different CelCradle™ bottles cover 90% of applications in cell culture.

- Batch, semi-batch or continuous culture
- BioNOC™ II carriers or preferred microcarriers
- Cell harvest with or without trypsin
- Disposable Bottle

Bottle	Item Code	Secreted Protein, viruses (adherent cells)	Cell Harvest (for non-secreted proteins, viruses or cells)	Carrier Harvest (for protein extraction or reuse of carriers)
CelCradle™ 500	1400001	Best Application	Applicable, but not optimal	Applicable, but not optimal
CelCradle™ 500A	1400003	Applicable, but not optimal	Best Application	Best Application
CelCradle™ 500P	1400002	Best Application	Applicable, but not optimal	Applicable, but not optimal
CelCradle™ 500AP	1400004	Applicable, but not optimal	Best Application	Best Application

OPTIONS AND ACCESSORIES



CelFeeder

The CelFeeder pump module is an auxiliary peristaltic pump used for the recirculation or perfusion processes for CelCradle™ 500 high density continuous cell culture system.



Tubing Complete Set

The Tubing Complete Set includes preassembled tubes, reusable pump head and head plate with a sampling port to support the continuous culture in CelCradle™-500P system.



Disposable Tubing Accessory

The Disposable Tubing Accessory provides simple options to replace the tubes in the Tubing Complete Set.This replacement avoid tubing deterioration during operation. It is recommended to replace the tubes after three (3) times of use.



GlucCell® Glucose Monitoring System

The GlucCell® enables simple and accurate glucose measurements using disposable test strips.



Crystal Violet Dye Nucleus Count Kit

The Crystal Violet Dye Nucleus Count Kit contains crystal violet dye, citric acid and detergent used to disrupt the cells and release cell nuclei for cell count. The CVD kit is an efficient reagent for cell count in a porous matrix.

ORDERING INFORMATION			
Product Name	Item Code	Package	
CelCradle™ System Complete	2230006	1 x CelCradle™ Stage 1 x GlucCell® Glucose Monitoring System	
CelCradle™ Continuous System Complete	2230007	1 x CelCradle™ Stage 1 x GlucCell® Glucose Monitoring System 1 x CelFeeder Pump 2 x Tubing Complete Set	
CelCradle™ Stage	2230005	1 x Main Console 1 x Control Box 1 x 100-240 V power adapter 1 x Signal Cable 1 x Manual CD 2 x Forceps 1 x Crystal Violet Dye Nucleus Count Kit	
CelFeeder Pump	1400067	1 x CelFeeder Pump	
Tubing Complete Set	1400011	1 x Disposable Tubing Accessory 1 x Pump Head 1 x Head Plate	
Disposable Tubing Accessory	1400013	5 x Disposable Tubing Accessory	
Disposable Tubing Set & Pump Head	1400012	1 x Tubing Set 1 x Pump Head	
GlucCell® Glucose Monitoring System	1400009	1 x GlucCell® Glucose meter 2 x Glucose Test Strip Bottles (2 x 25 pcs)	
GlucCell® Glucose Test Strip	1400010	2 x Glucose Test Strip Bottles (2 x 25 pcs)	
Crystal Violet Dye Nucleus Count Kit	1400014	1 x CVD Bottle (100ml/bt)	
Filtered Cap	1400015	Cap for CelCradle™ Bottle (Pack of 6)	
Non-Vented Cap	1400016	Cap for CelCradle™ AP/P Bottle (Pack of 8)	
Forceps	1400017	Used for sampling of BioNOC™ II carriers	

ESCO LIFESCIENCES GROUP

42 LOCATIONS IN 21 COUNTRIES ALL OVER THE WORLD



Follow us on social media, download our apps, and scan the OR code for more info.





























Esco Micro Pte. Ltd. • 19 Changi South Street 1 • Singapore 486 779 Tel +65 6542 0833 • mail@escolifesciences.com www.escolifesciences.com

Esco Technologies, Inc. • 903 Sheehy Drive, Suite F, Horsham, PA 19044, USA Tel: +1 215-441-9661 • eti.admin@escolifesciences.com

Esco Lifesciences Group Offices: Bangladesh | China | Denmark | Germany | Hong Kong | India | Indonesia | Italy | Japan | Lithuania | Malaysia | Myanmar | Philippines | Russia | Singapore | South Africa | South Korea | Taiwan | Thailand | UAE | UK | USA | Vietnam

